

THE JAIN SAHAKARI

(MULTI STATE CO-OPERATIVE BANK)

REGD. OFFICE:

Hirabaug, Khattarali Lane, C. P. Tank, Mumbai - 400 004. Web. www.jainbank.co.in



74th ANNUAL REPORT 2019-20









(MULTI STATE CO-OPERATIVE BANK)

REGISTERED OFFICE AND HEAD OFFICE

HIRABAUG, KHATTARALI LANE, C.P.TANK, MUMBAI - 400 004. TEL NO.: 2382 4374 / 2386 4389 / 2386 8550 (TELE/FAX)

Email: ceo@jainbank.co.in • Web: www.jainbank.co.in

: Hirabaug, Khattarali Lane, C. P. Tank, Mumbai - 400 004. C. P. TANK BRANCH Tel No: - 2382 4374 / 2386 4389 / 2386 8550 (Tele/Fax)

MANDVI BRANCH : Azad Bhuvan, 73/77, Yusuf Meharali Road, Mandvi, Mumbai - 400003

Tel.No:-23436489/23443844 (Tele/Fax)

BORIVALI (W) BRANCH: New Shanti Nagar, S.V.P. Road, Opp. Jain Temple, Borivali (West), Mumbai - 400 092. Tel. No. 2890 1646 / 2890 5288 (Tele/Fax)

: Raj Ratan Apartment, Ground Flr., Jain Mandir Road, Daulat Nagar,

BORIVALI (E) BRANCH Borivali (E), Mumbai - 400 066. Tel. No. 2892 1748 / 2891 5587 (Tele/Fax)

: Ashirwad Shopping Centre, Opp. Kochrab Ashram, Pritam Nagar, PALDI BRANCH (AHMEDABAD) Ellis Bridge, Paldi, Ahmedabad 380 006. Tel. No. 079 - 26576474

: Unit No.23, Udyog Kshetra Industrial Premises, 71, Nahur Goregaon Link Road MULUND BRANCH

Off. L.B. S Marg, Mulund (West), Mumbai - 400 080. Tel. No. 2560 2590 / 91

NARANPURA BRANCH: H/1-2, Amrut Avenue, Near Swami Narayan Avenue, AEC Cross Road,

Naranpura. Ahmedabad 380 013. Tel.: No. 079-2745 4865 (AHMEDABAD)

(HONORARY) BOARD OF DIRECTORS

SHRI, ROHIT C.VAKHARIA-PRESIDENT upto (31.03.2020) SHRI, KAILASHCHAND S JAIN-PRESIDENT From (01.04.2020)

SHRI, DINESHCHANDRA S SHAH-VICE PRESIDENT (01.04.2020) SHRI, SUDHINDRAKUMAR S JAIN MISS. PRAVINA A.VAKHARIA SHRI, RAMESHCHANDRA S SHAH SHRI, ARUNKUMAR P VAKHARIA SHRI, DEEPAK R ANKLESHWARIA

SHRI, KANTILAL M.SHAH SHRI, AJAY U SHAH SHRI, BHUPENDRA C.SHAH

Management Personnel:

Chief Executive Officer Shri I.K.Kadakia(B.Com)

Officer on Special Duty Shri Vivek G Tengshe (B.Com, LL.B (Gen), CAIIB)

Branch Managers

C P Tank Shri Bhopalsingh S. Nariya (B.Com, LL.B) Mandvi Mrs. Saniyot R. Brahme (M.A., B.Ed., CAIIB)

Shri Shashikant S. Surve (B Sc.) Borivali (W) Borivali (E) Shri Alan M. Rodrigues (B.Com.)

Paldi, Ahmedabad Shri Vijay M. Shah. (B.Com, LL.B) (Since Retired)

Mulund (West) Shri Pravin S. Khanvilkar

Naranpura, Ahmedabad Shri Dipak Patel

Manager (I.T.) Shri Indrajeet F. Desai (Dip.in Computer Science & Engg.)

Statutory Auditors : M/S Mayra & Khatri Concurrent Auditors : M/S Rawat & Associates. Legal Advisors : Adv. Pravina A. Vakharia

Legal Retainers : Adv. R V Vengurlekar, Adv. Herbert A Noronha, Adv. K. G. Sathe, Adv. K.K. Jadhav, Adv. Jayesh Shah. (Ahm), Adv. Umesh Ghurye

: M/S Choksi Jewellers-Borivali(West), M/s Vishnu Sakharam Jewellers. Gold & Silver Valuers

BANKERS: Reserve Bank of India, Maharashtra State Co-op. Bank Ltd, Mumbai Dist. Central Coop. Bank Ltd, Bank of India, IDBI Bank Ltd, Punjab National Bank, Union Bank of India, HDFC Bank Ltd., Axis Bank Ltd., ICICI Bank Ltd., Indusind Bank, Federal Bank Ltd., Indusind Bank Ltd.

Authorized Share Capital: ₹1000.00 Lacs, Paid up Capital: ₹ 521.93 Lacs, Working Capital: ₹ 19668.96 Lacs, Total Deposits :₹ 15872.31 Lacs,

Total Advances: ₹8921.90 Lacs, No. of Shareholders - 21029



DATE: 31.10.2020

THE JAIN SAHAKARI BANK LTD.





THE JAIN SAHAKARI BANK LTD.

Head Office: Hirabaug, C P Tank, Mumbai - 400 004 Tel No.: 2382 4374 / 2386 4389 • E-mail : ceo@jainbank.co.in

NOTICE OF THE 74th ANNUAL GENERAL MEETING

Notice is hereby given that the 74th Annual General Meeting of the Members of **THE** JAIN SAHAKARI BANK LIMITED will be held on Wednesday the 30th December. 2020 at 3.00 P.M Hira Baug, C P Tank, Mumbai - 400004 through Other Audio Visual Means (OVAM), which is in compliance with the circular Ref. No. R.11017/101/2015- L & M dated 25th August, 2020 regarding guidelines on conduct of AGM by Multi State Co-operative Banks issued by Director (Co-operation) with the approval of Central Registrar of Co-operative Societies New Delhi to transact the following business

- 1. To read and confirm the minutes of the previous Annual General Meeting held on 03.08.2019
- 2. To Consider and adopt the report of the Board of Directors and Audited Statement of Accounts and giving approval to appropriation of profit for the year ended 31.03.2020.
- 3. To fix the limit of outside borrowings as per Bye-Laws No.35 (ii).
- 4. To appoint Statutory Auditor and fix their remuneration.
- 5. To consider and adopt the Budget for the financial year 2020-2021.
- 6. To felicitate staff who have rendered 25 years services continuously.
- 7. Amendment of Bye-laws for appointment of Board of Management
- 8. Any other matter with the permission of the Chair.
- In the absence of quorum within half an hour after the scheduled time the meeting shall be adjourned and the adjourned meeting will be held on the same day & same place at 3.30P.M. Such adjourned meeting need not have any quorum.

NOTE: Members who would like to express their views/ would like to speak during AGM through VC/OAVM may register themselves as a speaker by sending their requests from their registered e-mail address mentioning their name, membership number & mobile number with the specific points before 23rd December, 2020 to e-mail ID shareholders@jainbank.co.in

PLACE: MUMBAI. BY THE ORDER OF THE BOARD OF DIRECTORS

> Madawik (I.K.KADAKIA)

CHIEF EXECUTIVE OFFICER

NOTE: Copies of Annual Report are available for members at all our Branches

"Banking Jain Way"



DIRECTORS' REPORT

(2019 - 2020)

I am pleased to inform you that on behalf of the Board of Directors of The Jain Sahakari Bank Ltd., I have great pleasure in presenting the 74thAnnual Report of the Bank alongwith the Statement of Accounts duly Audited for the year ended 31st March 2020. However, we haveadditionally provided Rs.NILtowards Bad and Doubtful Debt Reserve (B.D.D.R.) hence Net Profit stood at ₹ 4.50 lacs in the current financial year. The income from all our operations has decreased from ₹ 1911.48 Lakh to ₹. 1717.65 lacs showing decrease of 10.14% over previous year. I also inform you that compared to last year our deposit also decrease due to effect of PMC Bank Closure .I request all the members to give their valuable suggestion for development & the Bank.

Detailed chart pertaining to the Share Capital, Deposits, Advances and Reserves is given below for your information.

FINANCIAL RESULTS AT GLANCE :-

(₹in Lacs)

PARTICULARS	31.03.2015	31.03.2016	31-03-2017	31-03-2018	31-03-2019	31.03.2020
SHARE CAPITAL	512.80	529.89	536.67	542.05	525.74	521.93
B.D.D.R.	521.38	537.58	534.84	555.84	555.04	533.54
OTHER RESERVES	866.37	994.44	1105.01	1222.91	1211.56	1245.19
DEPOSITS	14423.76	15263.68	17290.64	16698.26	16740.06	15872.31
ADVANCES	7883.18	8012.76	7992.96	9703.14	9367.90	8921.90
NET PROFIT	149.47	151.17	161.43	117.09	106.71	4.50
WORKING CAPITAL	17190.95	18081.93	20489.26	20003.24	20267.44	19668.96

MEMBERSHIP:-

The total number of Regular Members as on 31st March, 2020 stood at 21029 as against 28595 at the beginning of the year. This shows decrease of 7566 Members. There are no Nominal Members as on 31st March 2020.

PAID UP CAPITAL:

Our share capital was ₹ 525.47 lacs at the beginning of the year. During the year we have received applications for allotting shares to the tune of ₹ 22.60 Lacs. Further, we have refunded shares amounting to ₹ 26.41 lacs, increase in share capital by 0.73%. After refund, our share capital as on 31.03.2020 stood at ₹ 521.93 lacs.

DEPOSITS:

Our Bank's total deposits decreased from ₹ 16740.06 lacs to ₹ 15872.31 lacs as compared to last year i. e. decreased by 5.47%

ADVANCES:

Our advances have decreased from ₹ 9367.90 lacs to ₹ 8921.90 lacs thereby showing a decrease of 4.76 % in total advances.







WORKING CAPITAL:

The Working Capital has decreased from ₹20267.44 lacs as on 31.03.2019 to ₹19668.96 lacs as on 31.03.2020 reflecting decrease of ₹598.48 lacs

DISTRIBUTION OF PROFIT:-

Our Bank has earned ₹ 6.61 lacs Gross Profit before Tax. After provisioning ₹ 2.11 lacs as Income Tax and additional provision was NIL towards B.D.D.R. Net Profit is ₹ 4.50 lacs for the year ended 31.03.2020.

Balance of Profit ₹ 4.50 lacs, we propose Distribution of Profit as follows:

	<u>2019</u>	2020
Reserve	26,67,678.12	1,12,501.26
Building Fund	7,00,000.00	1,44,001.63
Investment Fluctuation Reserve	10,41,255.98	1,44,001.63
Co-op. Education Fund	1,06,707.12	4,500.05
Special Reserve	10,67,071.25	45,000.51
Dividend	50,88,000.00	
	1,06,70,712.47	4,50,005.08

DIVIDEND:

Our Board of Directors has not declared Dividend for the period 2019-20 As per RBI Circular dated 17.04.2020 on respect of Dividend by Bank (Revised) No Dividend is proposed for F.Y. 2019-20 until further instruction. This restrictions shall be reassed by RBI based on Financial results of banks for quarter ended 30.09.2020.

PRIORITY SECTOR ADVANCES:

Priority Sector Advances stood at $\ref{8,921.90lacs}$ (86.57% of total Advances) as on 31.03.2020 as against $\ref{8,361.49 lacs}$ as on 31.03.2019 (89.26% of total advances). The percentage of advances to weaker sector, stood at 28.87% as on 31.03.2020

NON-PERFORMING ASSETS AND OVERDUES:

Bank'soverdue as on 31.03.2020stood at 14.23%, as against 10.78% in previous year. The Gross N.P.A. as on 31.03.2019 was 11.51 % which has increased to 15. 13% as on 31.03.2020. Net N.P.A. as on 31.03.2020is 9.78%. During the year gross NPA's stood at ₹1350.26 lacs. We call upon all the defaulter borrowers to come forward and help us to reduce the overdues as well as NPA. Due to lock down and COVID-19 recovery in all loans not recovere as compare to last year to reduced overdue and NPA. We will make effort for recovery of Overdue and reduce NPA. This year NPA have increased due to COVID19 and Lockdown.





AUDIT & INSPECTION:

We have appointed M/s Khushal Jain & Co. as our Concurrent Auditor's during this financial year. We are receiving their reports bi-monthly and the deficiencies pointed out are properly attended by all the branches.

We have appointed M/s Mayra & Khatri as our Statutory Auditor from last Annual General Meeting. This year because of our overall improved performance, Statutory Auditors continued us in Grade-A

We have appointed M/s Temple Soft Solutions Pvt.Ltd. during this financial year for information system audit.

Deposit Insurance and Credit Guarantee Corporation (DICGC):

Bank has paid insurance premium of ₹ 17.04 lacs to DICGC. This insures deposits up to ₹ 5.00 lac per customer. The premium paid is for period ending 31.03.2020.

STAFF MATTERS AND TRAINING:

We continued to depute our staff for various training programs. The relations with staff were very cordial.

CUSTOMER SERVICE:

Customers being the backbone of any organization, the Board felt that the best way to serve them would be through suggestions and constructive criticism received from them President, Vice President and Directors are available in the Branches to attend to customers' grievances, complaints.

Management of the Bank welcomes suggestions from the customers/shareholders and assures to implement the viable ones at all the Branches.

J.S.B. CHARITABLE TRUST:

The J.S.B. Charitable Trust has distributed towards Charity ₹ 2.04 lacs during the year under review as against ₹ 1.85 lacs during the last year. The Bank will continue its endeavor to work for the upliftment of the weaker and economically backward people of the society. We are trying to increase funds for this trust but present Multi State Co-operative Act tied our Hands.

OBITUARY:-

The Board has also placed on record its profound sorrow at the sad demise of our last President Shri Rohit C. Vakharia our Ex President Shri Vinodchandra S. Shah & Shri Suraj M. Shah Ex President, Shareholders, Customers during the year. May their souls rest in peace.







ACKNOWLEDGEMENT:

I place on record our sincere thanks for the Co-operation and help extended from time to time by the following Statutory Bodies, their offices and the Officers and Staff of:

- 1. The Trustees of Sheth Hirachand Gumanji Dharamshala Trust, Shri Acharya Shantisagar Smarak Shri 1008 Adinath Bahubali Digamber Jain Mandir Trust, The Central Registrar and Other Officers of the Ministry of Agriculture and Co-operation, KrishiBhavan, New Delhi.
- 2. Reserve Bank of India, Urban Banks Department, Mumbai.
- 3. The Divisional Joint Registrar and the Deputy District Registrar (Mumbai City) Co-operative Societies.
- 4. The Maharashtra State Co-operative Bank Ltd. & their Foreign Exchange Division. The Maharashtra State Co-operative Banks Association Ltd, The Maharashtra State Urban Co-operative Banks Federation Ltd. and NAFCUB& Our various Co. op. as well as other Bankers where we have banking relations.

I extend thanks also to Honorable Legal Advisors, Legal Retainers, Gold & Silver Valuers, Property Valuers, Concurrent Auditors, Statutory Auditors and all those who have directly or indirectly helped in the progress of the Bank. I would also like to take this opportunity to express my gratitude to the Board of Directors of The Jain Sahakari Bank Ltd., Staff, Shareholders, Depositors and all well-wishers of the Bank for their unstinted support and the confidence they have placed in our ability to make The Jain Sahakari Bank a great success. (during this difficult period.)

PLACE: MUMBAI. BY THE ORDER OF THE BOARD OF DIRECTORS

(K. C. JAIN)

PRESIDENT

DATE: 31 - 10 - 2020

Amendment of Bye Laws - Proposed

To Constitute a Board of Management as per existing guidelines or guidelines by RBI time to time. As per the guidelines issued by RBI vide its circular dated 31.12.2019 it has been proposed constitute Board of Management.

- 1. Members are requested to notify immediately changes, if any, in their address to the Bank,-Specifying full address in block letters with Pin Code of the Post Office
- 2 Members are requested to send their queries in writing at least 5 days in advance of the meeting i.e. up 23.12.2020 so that the information can be made available at the meeting.
- 3 Under Bank's bye-law No.45 (4) dividend remaining unclaimed for more than three years (i.e.2015-16) are liable to be transferred to Dividend Equalization Fund.
- 4 Shareholders who have not appointed Nominees are requested in their own interest to notify the names of their nominees to the Bank. They are also requested to notify the change of nominee and address, if any, and also to collect the share certificate from the Head Office who have received the intimation for the same.
 - The Nominees and/or Legal Representatives should get the Share Certificates transferred in their names immediately on the demise of the Shareholder.
- 5 Ledger Folio is allotted to each Shareholder and is noted in the Share Certificate. You are requested to quote the same in any correspondence with the Bank.





LOANS AND ADVANCES TO THE DIRECTORS AND THEIR RELATIVES:

Amount of Loans and Advances outstanding at the beginning of the year i.e. 01.04.2019	Amount of Loans and Advances outstanding at the end of the year i.e., 31.03.2020	Overdue, if any.	Percentage to total loans and advances.
NIL	NIL	NIL	N.A.

NO. OF MEETINGS HELD FROM 01.04.2019TO 31.3.2020

SR. NO.	NAME OF THE DIRECTOR	NO. OF MEETINGS HELD	NO.OF MEETINGS ATTENDED
01.	Shri R. C. Vakharia	19	18
02.	Shri K.C.Jain	19	18
03.	Shri D.S.Shah	19	15
04.	Miss. P.A.Vakharia	19	15
05.	Shri A.P.Vakharia.	19	16
06.	Shri K.M.Shah	19	18
07.	ShriS.S.Jain	19	14
08.	Shri R.S.Shah	19	18
09.	Shri D.R.Ankleshwaria	19	18
10.	Shri Ajay U.Shah.	19	15
11.	Shri B.C.Shah	19	17

INTEREST RATES ON DEPOSITS (W.E.F. FROM 16.06.2020)

	Gen.	SRZ
7 to 90 days	4.00%	4.25%
91 to 364 days	5.25%	5.75%
Cumulative Interest - 36 mts	6.20%	6.50%
Above 12mts to 36 mts (Simple)	6.75%	7.10%

1. Invest ₹ 1450/- p.m. in RD and become lakhpati in 60 months

Single Deposits above ₹ 15.00 lacs will earn 0.25% additional Interest Rate



THE JAIN SAHAKARI BANK LTD. 74TH ANNUAL REPORT

ANNEXURE – A1

Name of the Bank : The Jain Sahakari Bank Ltd.,
Name of the Bank : The Jain Sahakari Bank Ltd.,

Address of Head Office : HiraBaug, C. P. Tank, Mumbai– 400004

Registration No. & Date : 9500 (1946) dated. 18.08.1946.

R.B.I. License No. & Date : UBD-MAH-1193-P dtd.28.12.1995

Jurisdiction : The area of operation of the Bank : Greater Bombay,

its suburbs and all Districts of Gujrat of British Rule.

AS ON 31st MARCH'2020

(Amount in ₹ in Lacs)

No. of Branches including Head Office : 8 **Membership** - Regular Nos. : 21029

- Nominal Nos. : -

Paid-up Share Capital : 521.93

Deposits Saving : 3513.04

Current : 939.08

Time : 11420.19
Advances Secured : 8605.36

Unsecured: 316.54

% age of Advances to Priority Sector : 86.57% % age of Advances to Weaker Section : 28.87% Borrowings M. D. C. C. Bank Ltd. : NIL

M. S. Co. op. Bank Ltd. : NIL

Investment

(Inclusive of Deposits with MSCB, MDCC&

Other Banks & Govt. & other approved Securities. : 7633.38

Cash & Bank Balance (Current A/cs with

Nationalized + Other) Cash on hand: 2078.12Overdue (Percentage): 14.23%Audit Classification: ATotal Staff: 64

Working Capital : 19668.96





BUDGET FOR 2020-2021

(Amount ₹ In Lacs.)

PARTICULARS	2019-2020	2019-2020	2020-2021
	BUDGET	ACTUAL	BUDGET
INCOME			
Int. on Dep. & Invest.	775.00	620.92	650.00
Int on Loans	1110.00	1002.22	1000.00
Comm.& Others	160.00	94.51	95.00
Total	2045.00	1717.65	1745.00

EXPENDITURE	2019-2020	2019-2020	2020-2021
Int. on Deposits	1093.81	1039.3	972.02
Int . On Borrowings	0.00	0.00	0.00
Salary/Allow / P.F & Ex- Gratia	440.00	442.92	421.00
Advertisement/Printing	14.00	11.70	12.00
Rent, Taxes	105.00	100.65	95.00
Conveyance	5.00	3.90	4.00
Audit Fees	6.50	5.32	6.00
Prof. Fees	6.00	5.13	5.50
Depreciation	45.00	35.88	40.00
Training	0.50	0.26	0.50
Others & Provision	70.00	61.32	65.00
Total	1785.81	1706.38	1621.02
Gross Profit	259.19	11.27	124.00
Income Tax	80.00	6.77	30.00
Prov.BDDR/Std.Assets	50.00	0.00	60.00
Net Profit	129.19	4.50	34.00





ANNEXURE-I SUB COMMITTEES

EXECUTIVE CUM RECOVERY : SHRI, ROHIT C. VAKHARIA, UPTO 31.03.2020

COMMITTEE : SHRI, KAILASHCHAND S. JAIN

: SHRI. DINESHCHANDRA S. SHAH

: SHRI. KANTILAL M. SHAH

: SHRI. SUDHINDRAKUMAR S. JAIN : SHRI. DEEPAK R. ANKLESHWARIA

: SHRI. AJAY U.SHAH

: SHRI. ROHIT C. VAKHARIA. UPTO 31.03.2020 STAFF COMMITTEE

> : SHRI, KAILASHCHAND S. JAIN : SHRI. DINESHCHANDRA S. SHAH

: SHRI. KANTILAL M. SHAH

: SHRI. RAMESHCHANDRA S. SHAH : SHRI. DEEPAK RANKLESHWARIA : SHRI. SHIVAJI P. SAWANT (STAFF REP.)

INVESTMENT COMMITTEE : SHRI, ROHIT C. VAKHARIA, UPTO 31.03.2020

> : SHRI. KAILASHCHAND S. JAIN. : SHRI. KANTILAL M. SHAH.

: SHRI. SUDHINDRAKUMAR S. JAIN.

: SHRI. AJAY U SHAH.

AUDIT COMMITTEE : SHRI. ROHIT C. VAKHARIA. UPTO 31.03.2020

> : SHRI, KAILASHCHAD S. JAIN. : SHRI. KANTILAL M. SHAH.

: SHRI. SUDHINDRAKUMAR S. JAIN.

: SHRI. AJAY U. SHAH.

LEGAL COMMITTEE : MS. PRAVINA A VAKHARIA.

: SHRI. SUDHINDRAKUMAR S. JAIN.

AUTO RICKSHAW COMMITTEE : SHRI. DINESHCHANDRA S. SHAH

: SHRI, RAMESHCHANDRA S. SHAH





STATUTORY AUDITOR'S REPORTTO THE MEMBERS OF THE JAIN SAHAHKARI BANK LIMITED

(As required under Section 31 of the Banking Regulation Act, 1949 and Section 73(4) of the Multi State Co-operative Societies Act, 2002 and Rule 27 of Multi State Co-operative Societies Rules,2002)

Report on the Financial Statements:

We have audited the accompanying financial statements of The Jain Sahakari Bank Limited, which comprise the Balance Sheet as at 31st March, 2020 and the Statement of Profit and Loss and the cash flow statement for the year then ended and a summary of significant accounting policies and other explanatory information. Incorporated in these financial statements are the returns of seven branches audited by us.

Management's Responsibility for the Financial Statements:

Management is responsible for the preparation of these financial statements that give a true and fair view of the financial position, financial performance and cash flows of the Bank in accordance with Banking Regulation Act, 1949 and Multi State Co-operative Society Act, 2002 and the Rules made there under and accounting principles generally accepted in India so far as applicable to the bank. This responsibility includes the design, implementation and maintenance of internal control relevant to the preparation of the financial statements that are free from material misstatement, whether due to fraud or error.

Auditor's Responsibility:

- Our responsibility is to express an opinion on these financial statements based on our audit. We conducted our audit in accordance with the Standards on Auditing issued by the Institute of Chartered Accountants of India. Those Standards require that we comply with ethical requirements and plan and perform the audit to obtain reasonable assurance about whether the financial statements are free from material
- An audit involves performing procedures to obtain audit evidence about the amounts and disclosures in the financial statements. The procedures selected depend on the auditor's judgment, including the assessment of the risks of material misstatement of the financial statements, whether due to fraud or error. In making those risk assessments, the auditor considers internal control relevant to the Company's preparation and fair presentation of the financial evaluating the appropriateness of accounting policies used and the reasonableness of the accounting estimates made by management, as well as evaluating the overall presentation of the financial evaluating the overall presentation of the financial statements
- We believe that the audit evidence we have obtained is sufficient and appropriate to provide a basis for our audit opinion.

Opinion:

- Classification of advances and provision in respect of Non-Performing Assets (NPA) has been made on the basis explained in Note No. 3.1 of schedule 'A' stating that in arriving at the provision of Non-performing Assets, the value of security as estimated by the bank as per market quotation/ last valuation report wherever available and in other cases as certified by the Bank.

 Certain items of income and expenditure have been accounted on cash basis, which is not in accordance with the Accounting Standard 9 on "Revenue Recognition Issued by The Institute of Chartered Accountants of India (Refer Accounting Policy No. 1.5 of Schedule "A").
- The effect of moratorium granted to the borrowers in accordance with RBI circular RBI/2019-20/186

 DOR.No.BP.BC.47/21.04.048/2019-20 dated 27/03/2020 has not been given in the OMNI software (accounting system of the bank) as on the date of our audit. In view of the same, we have relied on the list of borrowers to whom the moratorium benefit was granted as given to us by the management and verified and found the same to be in order with the RBI circular. (Refer Accounting Policy No. 3.6 of Schedule "A").

The overall impact of item (a), (b) and (c) above on the Profit for the year, Reserves as also on the balance of total assets and liabilities of the Bank cannot be ascertained and hence is not quantifiable.

Our opinion is not qualified to this matter.

Subject to (a), (b) (c), in our opinion and to the best of our information and according to the explanations given to us, the said accounts together with the notes thereon give the information required by the Multi State Co-operative Societies Act, 2002 and the rules made there under, in the manner so required and give a true and fair view in conformity with the accounting principles generally accepted in India:

- in the case of the Balance Sheet, of the state of affairs of the Bank as at 31st March, 2020;
- in the case of the Profit and Loss Account of the profit/loss for the year ended on that date; and

(iii) in the case of the Cash Flow Statement, of cash flows for the year ended on that date. Report on Other Legal and Regulatory Matters:

- The Balance Sheet and the Profit and Loss Account have been drawn up in accordance with Form A and Form B respectively of the Third Schedule to the Banking Regulation Act, 1949 and the provisions of the Multi State Co-operative Societies Act, 2002 and the rules made there under.
- Subject to Para 6 above, we report that:
- We have obtained all the information and explanations which, to the best of our knowledge and belief, were necessary for the purpose of our audit and have found them to be satisfactory.
- In our opinion, proper books of account as required by law have been kept by the Bank so far as appears from our examination of those
- The transactions of the Bank, which have come to our notice, have been within the powers of the Bank.
- the Balance Sheet and Profit and Loss Account dealt with by this report are in agreement with the books of account and the returns.
- The Reports on the accounts of the Branches Audited by us and returns received from the offices and branches of the Bank have been found adequate for the purposes of our audit.
- The accounting standards adopted by Bank are consistent with those laid down with the accounting principles generally accepted in India so far as applicable to Banks.
- In our opinion and according to information and explanations given to us, there has been no material impropriety or irregularity in the expenditure or in the realization of money due to the Bank.
- As per the information and explanation given to us and based on examination of books of accounts and other records we have not come across material instances which need to be reported under Rule 27(3) of the Multi-state Co-operative Societies Rules, 2002.
- As required by Rule 27(3) (a) to (f) of the Multi-State Co-operative Societies Rules, 2002, we give in the Annexure, a schedule on the matters specified in that Rule.

For MAYRA & KHATRI CHARTERED ACCOUNTANTS FIRM REG. NO.: 106111W

> (SMIT N. SHETH) (Partner) M.No. 183136

Date: 13.11.2020

Place: MUMBAI





ANNEXURE TO INDEPENDENT AUDITOR' SREPORT AS REQUIRED UNDER MULTI-STATE CO-OPERATIVE SOCIETIES RULES, 2002

(Referred to in ourreport of even date on the accounts of **The Jain Sahakari Bank Limited**, as at 31st March, 2020)

As required by the Rule 27(3) of the Multi-state Co-operative Societies Rules, 2002, we report on the matters specified in clauses (a) to (f) of the said Rule to the extent applicable to the Bank.

- a. During the course of our audit, we have generally not come across transactions which appear to be contrary to the provision of the Act, the Rules or the Bye-Laws of the Bank.
- b. During the course of our audit, we have not come across material and significant transaction which appear to be contrary to the guidelines issued by the Reserve Bank of India. As per the information and explanations given to us, considering the nature of activities of the Bank, there are no guidelines issued by National Agricultural and Rural Development Bank that the Bank needs to adhere to.
- c. The following monies due to the bank appear to be doubtful of recovery against which provision of ₹ 488.71 lakhs is made in the accounts.(Advances categorized as doubtful and loss assets as per prudential norms are considered as doubtful of recovery).

(₹ in lakh)

Category	Principal out standing on March 31, 2020
Doubtful Assets	₹632.14
Loss Assets	₹286.57

- d. As per information provided to us and to the best of our knowledge, no credit facilities have been sanctioned by the Bank to the member of the board or their relatives.
- e. During the course of our audit, we have generally not come across any violations of guidelines, conditions etc. issued by the Reserve Bank of India. As per the information and explanations given to us, considering the nature of activities of the Bank, guidelines, conditions issued by National Agricultural and Rural Development Bank, established under the National Agricultural and Rural Development Bank Act,1981 (61of1981) do not apply to the bank.
- f. To the best of our knowledge, no other matters have been specified by the Central Registrar, which require reporting under this Rule.

Place: MUMBAI

For MAYRA & KHATRI CHARTERED ACCOUNTANTS FIRM REG. NO.: 106111W

Sd/-(SMIT N. SHETH) (Partner) M.No. 183136

Date: 13.11.2020







31.03.2019	CAPITAL & LIABILITIES		31. 03. 2020
Rs. P.	વ્યક્તિગત CAPITAL મંજૂર કરેલી થાપણ Authorised Capital		Rs. P.
100,000,000.00	40,00,000 share of Rs. 25/- each		- 100,000,000.00
	I)PAID - UP CAPITAL Issued, Subscribed and Paid - up capir (Last year No. 2102963) Shares of Rs each Fully paid held by		-
Rs. 4,10,69,817.00	Individuals : અન્થ	Rs. 4,13,25,900.00)
Rs. 1,15,04,258.00	Others:	Rs. 1,08,67,375.00)
5,25,74,075.00		Rs. 5,21,93,275.00) 5,21,93,275.00
	રિઝર્વ અને બીજા ફંડો II) Reserve Funds & Other Reserves સ્ટેચ્ચુટરી રિઝર્વ ફંડ		
5,62,31,359.92	a) Statutory Reserve Fund બિલ્ડીંગ કંડ	5,96,39,086.28	3
2,95,00,000.00	b) Building Fund બેડ અને ડાઉટકુલ ડેબ્ટસ રિઝર્વ	3,02,00,000.00)
5,55,04,241.79	c) Reserve for Bad & Doubtful Debts ਤੇਕਕੇਪਮੇਕਟ ਝੰਡ	5,33,54,241.79)
25,00,000.00	d) Development Fund ડિલિડન્ડ ઇક્વીલાઇઝેશન ફંડ	25,00,000.00)
29,70,354.11	e) Dividend Equalisation Fund કન્ટીનજન્સી રિઝર્વ	29,72,352.67	7
1,06,43,414.19	f) Investment Fluctuation Reserve પ્રોવિઝન ફોર સ્ટાન્ડર્ડ એસેટ	66,79,670.17	7
36,79,760.00	g) Provision for Standard Assets સ્પેશિયલ ટિઝર્વ યૂ/એસ ૩૬ (૧) (viii)	33,79,760.00)
1,45,69,684.90	h) Special Reserve U/s 36 (1) (viii) એજ્યુકેશનલ સ્કોલકશીપ ફંડ	1,56,36,756.15	5
0.00	i) Educational Scholarship Fund अन्टल रिअर्व इंड	0.00)
10,61,499.81 0.00	j) General Reserve Fund k) Prov. for STD Assets 5% Moratoriur	10,61,499.81 n 24,50,000.00	
17,66,60,314.72		17,78,73,366.87	7 17,78,73,366.87
22,92,34,389.72	સરવાળો આગળ લઇ ગયા Carried Forward Total		23,00,66,641.87





74[™] ANNUAL REPORT

31. 03. 2019	ASSETS & PROPERTIES		31. 03. 20	20
RS. P.			RS.	P.
	રોક્ડ હાથ ઉપર			
	IX) CASH			
1,89,50,008.00 7,58,55,325.59 2,98,65,121.61 24,85,331.28 1,15,16,186.50	Cash on Hand Balance with Reserve Bank of India Balance with Nationalised Banks Balance with State & Dist.Central Co-op Ba Balance with UCBs & Private banks	2,13,66,145.00 14,54,84,305.71 3,30,18,890.08 nk 5,22,074.97 74,20,693.35		
13,86,71,972.98			20,78,12,109	.11
	નોટીફાઈડ બેંકના ચાલુ ખાતામાં			
3,64,34,238.00 8,22,94,545.00 17,80,02,558.00 29,67,31,341.00	X) Deposit with other Banks Deposit with Nationalised Banks Deposit with State&Dist Central Co.op. Bank Deposit with UCBs & Private Banks	8,64,08,481.00 s 6,82,94,545.00 12,08,81,390.00 27,55,84,416.00	27,55,84,416.	.00
	કોલ અને ટુકી મુદતની થાપણો			
NIL	XI) Money At Call & Short Notice રોકાણો (ખરિદ કિંમત)		1	VIL
	XII) Investment (At Book Value)			
	સેંટ્રલ એન્ડ સ્ટેટ ગર્વન્મેન્ટ સિક્યુરિટી			
45,50,89,000.00	a) In Central & State Govt. Securities ਬਰਦ સિક્ચોરીટੀ	34,64,47,164.00		
-	b) Other Approved Securities.	-		
	ઇન બૉન્ડસ ઓફ પીએસયૂ. એન્ડ એઆયએફઆય એન્	ร ย์สร		
11,24,79,157.00	c) In Bonds of PSU. & AIFI & Other Securities จำะานเ	14,12,98,157.00		
-	d) Investment in Mutual Fund	-		
8,801.00	e) In Shares	8,801.00		
	Face Value of all Securities			
	Rs. 4,866.09 lacs)			
	(Market Value of all Securities 4639.68 lac	cs)		
NIL 56,75,76,958.00	XIII) STATE PARTNERSHIP FUND		48,77,54,122.	√IL .00
	સરવાળો આગળ લઇ ગયા			_
1,00,29,80,271.98	Carried Forward Total		97,11,50,647.	.11







31.03.2019	CAPITAL & LIABILITIES		31. 03. 2	2020
Rs. P	સરવાળો આગળ લાવ્યા		Rs.	Р
22,92,34,389.72	Brought Forward		23,00,66,64	1.87
,,	પ્રિન્સીપલ સ્ટેટ પાર્ટનરશીપ ફંડ		_0,00,00,0	
Nil	III) Principal/Subsidiary Sta	te Partnership Fund.		NII
	થાપણો			
	IV) Deposits.			
	ફિક્સ અને મુદતી થાપણો			
	i) Term Deposits (Including Ma	itured Term Denosits)		
	Rs. 5,25,63,726.00 Previous	• ,		
	વ્યક્તિગત	, , , , ,		
1,14,18,97,665.00	a) From Individuals	1,10,11,76,312.00		
, , , ,	, સોસાયટીસ	, , , ,		
3,50,88,255.00	b) From Societies	4,08,42,769.00		
1,17,69,85,920.00	,	1,14,20,19,081.00		
	બચત ખાતાઓ			
	ii) Saving Bank Deposits			
	વ્યક્તિગત			
35,79,09,103.29	a) From Individuals	33,37,79,197.79		
	સોસાયટીસ			
2,72,33,463.04	b) From Societies	1,75,24,439.72		
38,51,42,566.33		35,13,03,637.51		
	ચાલુ ખાતાઓ			
	iii) Current Deposits			
	વ્યક્તિગત			
11,11,59,397.34	a) From Individuals	9,35,05,472.84		
	સોસાયટીસ			
7,18,257.97	b) From Societies	4,02,465.71		
11,18,77,655.31		9,39,07,938.55		
1,67,40,06,141.64			1,58,72,30,65	7.06
	સરવાળો આગળ લઈ ગયા			
1,90,32,40,531.36	Carried Forward Total		1,81,72,97,29	8.93





74[™] ANNUAL REPORT

31. 03. 2019	ASSETS & PROPERTIES		31. 03. 2020
Rs. P	સરવાળો આગળ લાવ્યા		Rs. P
1,00,29,80,271.98	Brought Forward		97,11,50,647.11
	દ્યિરાણ		
	XIV) ADVANCES		
	ટૂંકી મુદતની લોન, ઓવરડ્રાફ્ટ, પ્લેજ, બીલ (ડેસ્કાઉન્ટેડ	
	અને અન્ય ધિરાણો સામે સુરક્ષિત	J.,	
	 i) Short Term Loans, Cash Credit, Overd Bills Disconted of which secured again 		
	સરકારી અને બીજી જામીનગીરી		
1,38,19,166.89	a) Govt. & Other Approved Securities	1,69,61,430.35	
26 24 66 190 26	બીજી ટેન્જીબલ સિક્ચોરીટીઝ b) Other Tangible Securities	25 50 64 260 41	
36,24,66,189.36	b) Other Tangible Securities અંગત જામીનગીરી	35,58,64,360.41	
98,20,255.71	c) Personal Sureties	1,01,36,454.28	
38,61,05,611.96	of the above Overdue Amount Rs. 103.65 Lacs	38,29,62,245.04	
00,01,00,011.00	ઓવરડ્યુ શકમંદ લ્હેણા સાથે	00,20,02,240.04	
	(Previous year's Overdue Rs. 149.21 La	ics _	
	Amounts considered bad & doubtful De	ebts is Rs. 431.54	
	against which amount Rs. 44.28 Lacs		
	મધ્યમ મુદતની લોન ii) Medium Term Loans of which secured	d against	
	સરકારી અને બીજી જામીનગીરી સામે	a agamot	
9,19,288.00	a) Govt & Other Approved Securities	5,42,678.00	
	બીજી સિક્યોરીટીઝ		
30,47,92,232.04	b) Other Tangible Securities	20,85,90,918.70	
38,66,815.45	અંગત જામીનગીરી સામે c) Personal Sureties	55,79,584.00	
	ઓવરડ્યું આમાં શકમંદ લ્હેણાનો સમાવેશ		
30,95,78,335.49	of the above Overdue Amount Rs.739.80 Lacs	21,47,13,180.70	
	(Previous year's Overdue Rs. 483.66) La	acs	
	Amounts considered bad & doubtful Rs.	.622.13	
	Against which amount Provided Rs. 192 લાંબી મુદતની લોનો	2.30	
	III) Long Term Loans of which secured a	aainst	
	સરકારી અને બીજી જામીનગીરી સામે		
5,14,275.67	a) Govt. & Other Approved Securities બીજી તરલ જામીનગીરીઓ સામે	26,74,890.00	
22,34,96,410.17	b) Other Tangible Securities અંગત જામીનગીરી સામે	27,59,01,601.12	
1,70,95,345.21	c) Personal Sureties	1,59,38,436.18	
24,11,06,031.05	of the above Overdue Amount Rs. 426.27 Lacs	29,45,14,927.30	
,,,	Previous year's Overdue Rs. 377.41) Lacs Amounts considered bad & doubtful Rs. 2	3	
93,67,89,978.50	Against which provided Rs. 296.59 Lacs		89,21,90,353.04
	212-110) 211210 ciel 2121		
1,93,97,70,250.48	સરવાળો આગળ લઈ ગયા Carried Forward Total		1,86,33,41,000.15
1,55,51,10,250.40	Same of ward Total		.,50,50,71,000.13







31. 03. 2019	CAPITAL & LIABILITIES		31. 03. 2020
Rs. P	સરવાળો આગળ લાવ્યા		Rs. P
1,90,32,40,531.36	Brought Forward		1,81,72,97,298.93
	કર્જઃ ફિક્સ ડિપોઝિડ સામે		
NIII	V) BORROWINGS : AGAINST FIXED DEP	OSITS	NIII
NIL	From MDCC Bank Ltd.		NIL
1,08,102.38	ડિફરડ ટેક્સ જવાબદારી VI) DEFERRED TAX LIABILITIES		NIL
1,00,102.00	બીજી જવાબદારીઓ તથા પ્રોવીઝન		IVIL
	VII) OTHER LIABILITIES & PROVISIONS		
	બીલ્સ ફોર કલેક્શન બીઇંગ બીલ્સ		
3,65,94,630.00	a) Bills For Collection Being Bills		1,67,49,195.00
	Receivable (As Per Contra)		
	બ્રાન્ચ એડજેસ્ટમેન્ટસ (કુલ્લે)		
3,94,485.52	b) Branch Adjustment (NET)		
0.45.00.540.00	ઓવરડયું ઇન્ટરેસ્ટ રિઝર્વ (કોન્ટ્રા)		
6,45,26,510.00	c) Overdue Interest Reserve (NPA As Per Co	ontra)	3,40,92,994.00
0.45.07.405.04	ઓવરડ્યું ઇન્ટરેસ્ટ રિઝર્વ ફોર સ્ટાનડર્ડ એસેટસ		4 50 00 100 04
3,15,97,135.24	d) Overdue Int. Reserve (Standard Assets)		4,58,00,108.24
3,13,41,229.36	વ્યાજ આપવાનું બાકી		4,37,02,246.60
3,13,41,229.30	e) Interest Payable On Term Deposits		4,37,02,240.00
85,53,492.10	પે ઓડર્સ ઇસ્થુડ f) Pay Orders Issued	45,27,005.62	
00,00,402.10	i) r ay Olders issued સેફ ડિપોઝીટ લોકર્સનું એડવાન્સ ભાડું	45,27,005.02	
6,88,536.33	g) Advance Rent Recd. on SDV Lockers	15,80,003.33	
0,00,000.00	પરચુરણ જમા (સસ્પેન્સ)	10,00,000.00	
1,51,09,500.00	h) Investment Dep. Reserve (IDR)	2,01,14,500.00	
,- ,,	પરસુરણ ખાતે	,- , ,	
1,23,40,983.16	i) Sundries	73,82,336.15	
83,56,821.15	j) Ex-gratia Payable / Staff Leave Encashmen		
43,23,698.85	k) Unclaimed Dividend	34,76,986.48	
		4,62,74,036.38	18,66,18,580.22
	પ્રોવીઝન ફોર ઇન્કમ ટેક્ષ	, , ,	, , ,
3,000,864.00	I) Provision for I-Tax Payable (Ass. 07-08)	3,000,864.00	
4,425.000.00	m)Provision for I-Tax Payable (Ass. 08-09)	4,425.000.00	
5,462,000.00	n) Provision for I-Tax Payable (Ass. 09-10)	5,462,000.00	
4,800,000.00	o) Provision for I-Tax Payable (Ass. 10-11)	4,800,000.00	
7,200,000.00	p) Provision for I-Tax Payable (Ass. 11-12)	7,200,000.00	
7,702,000.00	q) Provision for I-Tax Payable (Ass. 12-13)	7,962,000.00	
7,600,000.00	r) Provision for I-Tax Payable (Ass. 15-16)	7,600,000.00	
7,833,033.00	s) Provision for I-Tax Payable (Ass. 16-17)	7,833,033.00	
34,48,000.00 70,40,000.00	t) Provision for I-Tax Payable (Ass. 18-19)	34,48,000.00 72,45,098.00	
/ U,+U,UUU.UU 	u) Provision for I-Tax Payable (Ass. 19-20) u) Provision for I-Tax Payable (Ass. 20-21)	2,11,000.00	
E 0E 10 007 00	a, 1 10 10 10 10 10 10 10 10 10 10 10 10 1		
5,85,10,897.00		5,91,86,995.00	5,91,86,995.00
	સરસવાળો આગળ લઈ ગયા		
2,17,56,86,552.45	Carried Forward Total		2,06,31,03,874.15





74[™] ANNUAL REPORT

Rs. P	સરવાળો આગળ લાવ્યા Brought Forward	1.8	Rs.	Р
193,97,70,250.48		1.8		
193,97,70,250.48	Brought Forward	1.8		
		,-	6,33,41,00	0.15
	ફિક્સ અસેટ (ઘસારા બાદ)			
	XV) FIXED ASSETS			
	અ) ફર્નિચર એન્ડ ફિક્સચર			
	A) FURNITURE & FIXTURE			
2,98,21,918.07	As per last Balance Sheet	3,43,87,290.96		
45,86,935.39	Additions during the year	6,44,291.39		
21,562.50	Deductions during the year	1,01,948.00		
3,43,87,290.96		3,49,29,634.35		
2,07,01,312.45	Less: Depreciation provided upto Last Year	2,41,33,839.27		
34,32,526.78	Less: Depreciation provided for the Year	29,99,966.87		
1,02,53,451.73	સ્થાયી મિલ્કત (ઘસારા બાદ)	77,95,828.21	77,95,82	28.21
	B) PREMISES			
1,43,43,140.00	As per last Balance Sheet	1,43,43,140.00		
	Additions during the year			
14,343,140.00		14,343,140.00		
78,11,712.56	Less: Depreciation provided upto Last Year	84,64,855.01		
6,53,142.74	Less: Depreciation provided for the Year	5,87,828.41		
58,78,284.70	સ્થાયી મિલ્કત (ઘસારા બાદ)	52,90,456.28	52,90,45	56.28

	સરવાળો આગળ લઇ ગયા	
195,59,01,986.91	Carried Forward	1,87,64,27,284.64





BALANCE SHEET AS ON 31ST MARCH 2020

31. 03. 2019 CAPITAL & LIABILITIES

31.03.2020

Rs. P સરવાળો આગળ લાવ્યા 2,17,56,86,552.45 Brought Forward Rs. P 2,06,31,02,874.15

VIII) PROFIT & LOSS ACCOUNT:

1,06,70,712.47 Profit for the year

4,50,005.08

આકસ્મિક જવાબદારી ગેરેંટી XXV) CONTINGENT LIABILITIES.

Rs. 1,30,99,770.00 Guarantees Issued Deposit Education & Rs. 1,02,07,141.00 Rs. 12,69,659.00 Awareness Fund 1,14,76,800.00

Proportionate Distribution of Net Profit as per Bye - Laws

26,67,678.12 Reserve Fund 1,12,501.26 10,67,071.25 Special Reserve 45,000.51 1,06,707.12 Co-operative Education Fund 4,500.05 50,88,000.00 Dividend Equalisation Fund NIL Building Fund 1.44.001.63 7.00.000.00 10,41,255.98 Investment Fluctuation Reserve 1,44,001.63

1,06,70,712.47 4,50,005.08

2,18,63,57,264.92 TOTAL

2,06,35,52,879.23

Accounting Policies & note to the account : Sch "A"

As per Report of Even Date

For Mayra & Khatri

Sd/-

(Smit N. Sheth) Partner Chartered Accountant Membership No. 183136

Shri. K. C. Jain (President) Shri D. S. Shah (Vice President)

Miss. P. A. Vakharia

(Director)

FIRM REG. NO.: 106111W

Statutory Auditors
Date: 13 / 11 / 2020 Place: MUMBAI

Shri A. P. Vakharia (Director) Shri K.M. Shah (Director) Shri. R. S. Shah (Director)





74[™] ANNUAL REPORT

BALANCE SHEET AS ON 31ST MARCH 2020

31. 03. 2019	ASSETS & PROPERTIES		31. 03. 2020
1,95,59,01,986.91	સરવાળો આગળ લાવ્યા Brought Forward બીજી અસ્ક્યામતો XVI) OTHER ASSETS	1	,87,64,27,284.64
2,52,435.37	ટેલીફોન, ઇલેક્ટ્રીસીટી ડિપોઝિટ a) Telephone, Electricity & Other Deposits સ્થાચી અસ્ક્યામતો માટે ડીપોઝિટ	2,48,704.37	
19,83,135.00	b) Deposits for Premises સ્ટેમ્પ અને સ્ટેમ્ડ ડોક્યુમેન્ટ	19,83,135.00	
3,200.00	c) Postage Stamp & Stamped Documents นะมูะย ษเผู่	7,550.00	
1,30,70,965.36	d) Sundries	30,12,312.61	52,51,701.98
1,53,09,735.73	,		
94,07,736.54	e) I-Tax Receivable (TDS) Ass. 06 - 18	95,06,151.54	
4,80,00,000.00	f) Advance I-Tax Ass. Yr. 07 To 18	5,01,00,000.00	
68,36,030.00	g) Self Ass. Tax Ass. Yr. 08-09 To 17-18	94,05,032.00	
64,243,766.54			6,90,11,183.54
1,74,86,329.00 3,16,13,031.74	o) Interest Receivable : i) On Investments ii) On Loans	1,53,45,314.00 4,58,14,908.74	
4,90,99,360.74			6,11,60,222.74
6,45,26,510.00 3,65,94,630.00	ii) Branch Adjustment (NET) m) Interest Receivable On Non Performing (As n) Bills Receivable Being Bills For Collection (A		72,796.11 3,40,92,994.00 1,67,49,195.00
6,81,275.00	<mark>બીજી અસ્કયામત કબ્જે કરી</mark> s) Non Banking Assets Acquired in Satisfacti t) Deffered Tax Assets	on of Claims	6,81,275.00 1,06,226.22
2,18,63,57,264.92	TOTAL	2,	

Shri S. K. Jain (Director) Shri. D.R. Ankleshwaria (Director)

Shri A.U. Shah (Director)

Shri B. C. Shah (Director) Shri I. K. Kadakia (Chief Executive Officer)



Statutory Auditors

Date: 13 / 11 / 2020 Place: MUMBAI

THE JAIN SAHAKARI BANK LTD.





(Director)

PROFIT & LOSS ACCOUNT FOR THE YEAR ENDED 31ST MARCH 2020

31.03.2019	EXPENDIT	URE		31. 03. 2020		
Rs. P.	(XX) INTE			Rs. P.		
	થાપણો ઉપર	9				
10,43,81,254.64		on Deposits	10,39,30,474	1.15		
10.10.01.051.01	કરજ ઉપર	•		<u> </u>		
10,43,81,254.64	•	t on Borrowings iું, ભવિષ્યનિધિ		- 10,39,30,474.15		
4,20,17,066.00	Provident	ries, Allowances & Ei Fund Bonus & Ex-gra ક્સગ્રેશીયા એડમિનિસ્ટ્રેટીવ	tia Expenses	on 4,42,92,023.06		
1,86,52,840.29	(XXII) ADI	MINISTRATIVE EXPEN ત્યામત ઉપર ઘસારો	1,88,27,342.98			
40,85,669.53		oreciation on Fixed A		35,87,795.33		
	પ્રોવીઝન કો	ર આય ટેક્ષ				
	•	·) & Tds (2019)	4,66,098.00		
70,40,000.00	Income Ta	Self Ass. Tax (2012-13 & 2019-20) & Tds (2019) Income Tax Paid Deferred Tax Provision				
1,49,70,712.47	Profit C/f	ax i Tovision		4,50,005.08		
19,11,47,542.93	TOTAL			17,17,64,738.60		
31.03.2019		PARTICULARS		31.03.2020		
-						
60,00,000.00		ent Depriciation Reserv		50,05,000.00		
-	To Provision	on for Standard Assets 5	5% Moratorium	24,50,000.00		
1,06,70,712.47	To Profit ca	arried forward to Balanc	e Sheet	4,50,005.08		
1,66,70,712.47	TOTAL			79,05,005.08		
Accounting Policies & As per Report of Ever For Mayra & Khatri Sd/-		ccount : Sch "A"				
(Smit N. Sheth) Partr		Shri. K. C. Jain	Shri D. S. Shah	Miss. P. A. Vakharia		
Chartered Accounta	-	(President)	(Vice President)	(Director)		
Membership No. 183 FIRM REG. NO.: 1061 Statutory Auditors		Shri A. P. Vakharia	Shri K.M. Shah	Shri. R. S. Shah		

(Director)

(Director)





74[™] ANNUAL REPORT

PROFIT & LOSS ACCOUNT FOR YEAR ENDED 31ST MARCH 2020

31.03.2019	Income	31. 03. 2020
Rs. P.	(XVII) INTEREST હ્યાજ	Rs. P.
10,86,39,077.03	(a) Interest on Loans & Overdrafts થાપણ ઉપરનું વ્યાજ	10,02,21,599.36
6,92,33,717.20 17,78,72,794.23	(b) Interest on Deposits & Investment	<u>6,20,91,641.73</u> 16,23,13,241.09
1,29,97,930.08	અદર ઇન્ક્રમ (XVIII) OTHER INCOME	94,51,497.51
2,76,818.62	િક્ફર્ડ ટેક્સ એક્સેસ (XIX) DEFERRED TAX ASSETS	-

19,11,47,542.93	TOTAL	17,17,64,738.60
31.03.2019	PARTICULARS	31.03.2020
1,49,70,712.47	By Profit B/d	4,50,005.08
12,00,000.00 5,00,000.00	Amount transfer from investment fluctuation reserve Amount transfer from Reserve for Contigency / Excess Prov. in BDDR Fund Eeducation Scholarship Fund Excess Prov. in Standerd Assets	50,05,000.00 21,50,000.00 3,00,000.00
1,66,70,712.47	TOTAL	79,05,005.08

Shri S. K. Jain (Director) Shri. D.R. Ankleshwaria (Director)

Shri A.U. Shah (Director)

Shri B. C. Shah (Director) **Shri I. K. Kadakia** (Chief Executive Officer)





THE JAIN SAHAKARI BANK LTD. STATEMENT OF CASH FLOW FOR THE YEAR ENDED 31st MARCH 2020

CACUE	LOW FROM OREDATING ACTIVITIES	31	1.03.2020		s in Lacs) 31.03.2019
Add: Add: Less:	LOW FROM OPERATING ACTIVITIES Net Profit as per Profit & Loss A/c Deprication on fixed assets Provision for Income Tax & BDDR & Standard Assets etc. Income Tax Paid	4.50 35.88 6.77 -6.77		106.71 40.86 130.40 -70.40	
	Total	40.38	40.38	207.57	207.57
	Change in Current Assets and Current Liabilities Increase/Decrease in Advance Increase/Decrease in Other Assets Increase/Decrease in Deposits (Liability) Increase/Decrease in Other Liabilities Total	455.43 -69.49 -867.75 232.92 -248.89		335.24 -224.47 41.80 220.55 373.12	
Α	CASH FLOW GENERETED FROM OPERATIONS		-208.51		580.69
	CASH FLOW FROM INVESTING ACTIVITIES Sale/Disposal of Fixed Assets Purchase of Fixed Assets Increase in Investment	1.02 -39.43 798.23		0.21 -45.87 204.82	
B.	CASH FLOW GENERETED FROM FINANCING ACTIVITIES		759.82		159.16
	CASH FLOW FINANCING ACTIVITIES Share Capital Increase / Decrease Increase / Decrease in Reserve Dividends Paid (Provision) Co-Operative Education Fund	-3.81 -15.61 -50.88 -1.07		-16.31 -54.70 -51.50 -1.17	
C.	CASH FLOW GENERETED FROM FINANCING ACTIVITIES		-71.37		-123.68
	Total Cash Flow during the year (A+B+C) Increase / Decrease in Cash Flow CASH & CASH EQUIVALENTS AT THE BEGINNING OF THE YEAR		479.94		616.17
a) b)	Cash And Balances with R.B.I. Balances with Banks and Money at Call & Short Notice	948.05 3405.97		946.42 2791.43	
D)	Total - I	0400.07	4354.02	2701.40	3737.85
a) b)	CASH & CASH EQUIVALENTS AT THE END OF THE YEAR Cash And Balances with R.B.I. Balances with other Banks and Money at Call & Short Notice Total - II	1668.50 3165.46	4833.96	948.05 3405.97	4354.02
	TOTAL NET CASH FLOW DURING THE YEAR		479.94		616.17
	Increase / (Decrease) in Cash Flow-I-II	_	4/9.94		010.17

FOR MAYRA & KHATRI **CHARTERED ACCOUNTANTS** FOR THE JAIN SAHAKARI BANK LTD.

(S. N. Sheth) (Partner) M. No. 183136 FIRM REG. NO.: 106111W Date : 13.11.2020 Place : MUMBAI

Hadawik (I.K.KADAKIA) CHIEF EXECUTIVE OFFICER







SCHEDULE - 'A' SIGNIFICANT ACCOUNTING POLICIES AND NOTES FORMING PART OF ACCOUNTS FOR THE YEAR ENDED 31ST MARCH, 2020

1 Accounting Policies:

1.1 Accounting Convention:

The accompanying financial statements are drawn up in accordance with the going concern concept on a historical cost basis under accrual system of accounting except otherwise stated and based on generally accepted accounting practices and confirm to the statutory provisions and practices prevailing in Co-Operative Bank in India , except as otherwise stated.

Use of Estimates:

The preparation of financial statement requires the management to make estimates and assumptions considered in the reported amounts of assets and liabilities (including contingent liabilities) as of the date of the financial statements and reported income and expense during the reporting period. Management believes that the estimates used in the preparation of financial statements are prudent and reasonable. Future result could differ from these estimates. Any revision to the accounting estimates is recognized prospectively in the current and future period.

1.2 Investments:

1.2.1 Investments other than Investment in Term Deposits with Banks/Institution and Share of the Cooperative Institution/banks, are classified into 'Held to Maturity' and 'Available for Sale' category in accordance with the Reserve Bank of India (RBI) guideline on Classification and Valuation of Investment for all Primary (Urban) Co-operative Banks. For disclosure in the Balance Sheet; same are classified as Government Securities, Other Approved Securities, Bonds of PSU and All India Financial Institutions and Shares in Co-operative Institutions. (Detail PSUs & Others)

Disclosure Requirements

(I) Issuer Composition of Non SLR Investments Amount in ₹ Crores)

No.	Issuer	Amount	Extent of below Investment Grade Securities	Extent of Unrated Securities	Extent of Unlisted Securities
1	2	3	4	5	6
1	PSUs	5.36	-	-	-
2	Fls		-	-	-
3	P S Banks	-	-	-	-
4	Mutual Funds		-	-	-
5	Others	8.77	-	-	-
6	Proviso held towards Depreciation		-	-	-
	Total	14.13	-	-	-



74[™] ANNUAL REPORT



NOTE:

- 1 Total under column 3 should tally with total of Investments in Schedule to the Balance Sheet.
- 2. Amounts reported under columns 4, 5, and 6 above may not be mutually exclusive.
- (II) Non performing Non-SLR Investments

Particulars	Amont (in ₹ Crores)
Opening Balance	0
Addition during the year since 1st April	0
Reductions during the above period	0
Closing Balance	0
Total provision held	0

- 1.2.2 For the purpose of valuation, following principles have been adopted:
- i) Securities held in 'Held to Maturity' category are:
 - Valued at acquisition cost unless it is more than the face value, in which case the premium has been amortized in the applicable year.
- ii) Securities held in 'Available for Sale' category: Investments transferred from AFS category to HTM are accounted at lower of cost or depreciated value on the date of shifting & premium if any on investments underHTM category is amortized over the residual life of investment.
 - Valued as per the directives issued by Reserve Bank of India (RBI) from time to time and in line with the methodology suggested by Fixed Income Money Market & Derivatives Association of India (FIMMDA) jointly with Primary Dealers Association of India (PDAI) The Bank has also amortized a premium of Rs. NILlacs (P.Y. NIL) on securities held in 'Available for Sale' category over the period remaining to maturity.
- iii) Since no investment is marked as Held for Trading, the bank has not done any maturity valuation separately.
- 1.2.3 Investments in 'Available for Sale' category are valued category-wise and scrip-wise at lower of Cost or Market Value and net depreciation, if any, in each category is provided in Profit and Loss Account, while net appreciation, if any, is ignored. Market Value, where markets quotes are not available are determined on the basis of the 'Yield to Maturity' (YTM) method as indicated by the Primary Dealer Association of India (PDAI) jointly with the financial Benchmark India Pvt.Ltd.(FBIL)
- 1.2.4 Broken period interest incurred/received at the time of acquisition of securities and investments are recognized under the Profit and Loss Account.
- 1.2.5 Cost of securities sold has been arrived on pick and choose basis.
- 1.2.6 Shares of Co-operative Institutions are valued at cost.







1.3 Advances:

- 1.3.1 In pursuance to the guidelines issued by the Reserve Bank of India, advances have been classified as Standard, Substandard, Doubtful and Loss Assets and provision required is made on such advances as per the norms issued by the Reserve Bank of India as stated otherwise
- 1.3.2 In respect of advances secured against assets, the value of security is taken as estimated by the bank as per the last valuation report available on record with the bank or as confirmed by the bank.
- 1.3.3 Provision on Advances categorized under Sub-Standard, Doubtful and Loss Assets is made in accordance with the guidelines issued by RBI. The Bank makes additional provision on ad-hoc basis for all Non-performing Assets and all such provisions are shown as Bad and Doubtful Debt Reserve Accounts in respect of Non Performing Advances under the Head "Reserve Fund and Other Reserve." And also 5% provision made for standard assets as per RBI guidelines given moratorium for 2 installments as 29.02.2020In addition, general provisions/ adhoc provision have been made on all Standard Assets as per RBI directives and are shown as Provision for Standard Assets under the Head "Reserve Fund and Other Reserve."
- 1.3.4 The overdue Interest in respect of advances classified as Non-Performing Assets is provided and disclosed separately under "Overdue Interest Reserve" as per the directives issued by RBI under the Head "Other Liabilities and Provisions."

1.4 Fixed Assets:

- 1.4.1 Fixed assets have been stated at their historical cost inclusive of incidental expenses incurred on acquisition of assets less accumulated depreciation.
- 1.4.2 Depreciation on Fixed Assets except Computers is provided on Written Down Value (WDV) method at the rates and in the manner prescribed in the Income Tax Rules, 1962.
- 1.4.3 Depreciation on computers is provided @ 33.33% on straight-line method using WDV as on 01/04/2003 as the cost.
- 1.4.4 Depreciation on Land & Building Commercial is provided @ 10% on Written Down Value(WDV)
- 1.4.5 Depreciation on fixed assets purchased during the year is charged for the full year if used for more than six months and otherwise 50% of normal depreciation provided.

1.5 Recognition of Income and Expenditure:

- 1.5.1 Items of Income and Expenditure are generally accounted for on accrual basis except otherwise stated.
- 1.5.2 Items of Income and Expenditure mentioned below are accounted on cash basis:
- a) Interest on Non-Performing Assets. Unrealized interest in these cases is accounted on Overdue Interest Reserve as per RBI guidelines.
- b) Interest on Loans (including Standard Assets).
- c) Guarantee Commission.
- d) Rent on Safe Deposit Lockers.
- e) Bonus to employee.





1.6 Retirement Benefits:

The Bank continued to fund minimum payment as per the gratuity act and also made provision for Leave Encashment.

1.7 Non-Banking Assets:

Non- Banking assets acquired in satisfaction of claims are stated at cost of acquisition.

1.8 Taxation:

The expenses comprise both deferred and current tax.

Deferred Tax resulting from 'Timing Difference' between accounting income & taxable income, for a period that originate in one period and are capable of reversal in one or more subsequent period are recognized, subject to prudence, using the tax rates & tax laws that have been enacted or subsequently enacted by the Balance Sheet date.

1.9 The subsequent recoveries made in Non-Performing Assets accounts are adjusted against principal outstanding balance instead of unrealized interest, in line with the practice followed by the bank.

Notes to Accounts:

- 2.1 Acceptances, endorsements and other obligations including guarantees are disclosed as contingent liabilities at the face value of the commitments undertaken.
- 2.2 a) As per the report of the inspection as carried out by the Reserve Bank of India under Section 35 of the Banking Regulation Act, 1949 for the period ended 31/03/2019 the Bank.conducted by Reserve Bank of India on 6thSeptember, 2019.
 - b) Compliance of the Inspection report was submitted to RBI on 03.02.2020
- 3.1 In arriving at the provisioning for Non-Performing Assets, the value of security is taken by the bank as per the market quotations/last valuation report wherever available and management does not expect any major variation and impact on financial accounts due to the same.

3.2 Investment Portfolio Classification

	As on 31st March 2019 Rs. In Lacs	As on 31st March 2020 Rs. In Lacs
Held to Maturity	3037.49	2868.87
Available for Sale	2638.19	2008.67
Total	5675.68	4877.54

The above bifurcation excludes share of ₹ 0.08 lacs (P.Y. ₹ 0.08 lacs), in terms of PCB Cir. 16th dated 2nd September 2008.

PATING TEARS

THE JAIN SAHAKARI BANK LTD.





The Bank also considers all investment during the year under daily growth option scheme of Mutual Fund of Debt Money Market under the category of "Available for Sale" and are not consider as Non SLR Securities. The balance in such investment in the year end is NIL.

The bank has invested in excess of 19.25% of total investment in "Held to Maturity" category on fulfillment of both the statutory conditions:

The excess comprises only of SLR securities, and The total SLR securities held in HTM category is not more than 18.75 % of NDTL as on the last Friday of the second preceding fortnight.

This has no impact on the profit of the bank.

- 3.3 Balance with the Banks in Fixed Deposits includes fixed deposits amounting to ₹ 340.00 lacs (P.Y. ₹ 340.00 lacs) pledged with Mumbai District Central Co-operative Bank Ltd. against Overdraft facilities sanctioned to the Bank and the balance outstanding as at 31/03/2020 was Rs. Nil (P.Y. NIL).
- 3.4 Item-wise Fixed Assets registers maintained/balanced & the physical verification of the Fixed Assets carried out by the Bank.
- 3.5 Provision has been made for the gratuity and amount payable to LIC as final amount for the year ending 31/03/2020 is since paid. Leave Encashment in terms of AS-15 as prescribed by ICAI, the same is accounted on accrued basis.

The actuarial valuation is being done on the following assumption

Rate of Return: 8% Salary Escalation Rate: 4% Withdrawal Rate: 1-3% depending on age

Estimated gratuity Liability: Nil

3.6 Provision

		31.03.2019 (₹ In Lacs)					31.03.2	020 (₹ lı	n Lacs)	
	Op. Bal	Additi on	Less : Recovery	Less : W/ off	Balance	Op. Bal	Additi on	Less : Recovery	Less: W/ off	Balance
Provision for Standard Assets	36.800	0.00	-	-	36.80	36.80	0.00	-	3.00	33.80
Total	36.80	0.00	1	1	36.80	36.80	24.50		3.00	58.30
Provision for NPA	554.45	1190.64	667.17	1	1077.92	1077.92	928.54	656.20	-	1078.15
Floating Provision	1.39	524.27	-	-	-522.88	-522.88	0.00	272.34	21.50	-816.72
Total	555.84	666.37	667.17	-	555.04	555.04	928.54	928.54	21.50	533.54

Out of this, during the year NIL (P.Y. ₹ 60.00Lacs) transferred Excess provision to Standard Assets for Moratorium Loan Accounts @ 5% from Bad and Doubtful Debts. The above bifurcation is not disclosed item wise in the Balance Sheet.





Bases on the above:

Percentage of Gross NPA to Gross Advance is ...15.13% (P.Y.11.51%)

Percentage of Net NPA to Net Advances is ...9.53. % (P.Y. 5.96%)

The bank has granted the moratorium benefit to the borrowers from 1st March 2020 to 31st August 2020 in accordance with RBI circular RBI/2019-20/186 DOR.No.BP.BC.47/21.04.048/2019-20 dated 31/03/2020 and RBI/2019-20/244DOR.No.BP.BC.71/21.04.048/2019-20 dated 23/05/2020.

Further, as required by the RBI circular no. RBI/2019-20/220 DOR.No.BP.BC.63/21.04.048/2019-20 dated 17/04/2020 the bank has made a provision equal to 5% on the standard assets to which moratorium benefit had been granted as on 31/03/2020.

In addition to the above, following disclosures as required by the above RBI circular are as follows:

(i) SMA/overdue category wise principal balance amount outstanding as on 29/02/2020 where the moratorium benefit was granted is as under:

Sr. No	Category	Amount in Rs.		
1.	SMA-1	2,29,02,327.69		
2.	SMA-2	2,51,27,393.62		
TOTAL		4,80,29,721.31		
5% of above total (Provisio	5% of above total (Provision required to be made)			

- (ii) The total principal outstanding amount as on 29/02/2020 where asset classification benefit was extended is ₹ 4.80,29,721.31.
- (iii) Provisions made @ 5% on the above outstanding amount during the Q4 F.Y. 2019-2020 is ₹24,01,486.07.The same is shown separately in Provision for Standard Assets (Moratorium 5%) under the head Reserves and Surplus.
- (iv) Out of the total provision required of ₹ 24,01,486.07, provisionamounting to ₹ 21,50,000 was adjusted against the excess provision in the Bad Debts Reserve as on 31/03/2020 and provision of ₹ 3,00,000 was adjusted against the excess provision in Standard assets (0.40%) as on 31/03/ 2020.
 - The above moratorium benefit given to the borrowers was not updated in the OMNI software (accounting system of the bank) and the moratorium benefit was calculated manually.
- 3.7 The Bank has segregated provision for standard assets for the current year from the profit earned during the year amounting to ₹ Nil (P.Y. ₹ NIL)
- 3.8 In terms of RBI guidelines, the Bank is required to create an investment Fluctuation Reserve (IFR) equivalent to 5 % of its investments portfolio (excluding securities under Held to Maturity category) over a period of 5 years. The Bank has so far created a reserve of ₹70.28 lacs, which is 3.50% of its investments portfolio (excluding securities under Held to Maturity category). As Bank amortize security at regular intervals no further provision is required in the opinion of the Management.







3.9 a) Income tax assessment of Bank completed of A.Y.2017-18. Pending rectification of order of previous years from A.Y. 09-10 and 11-12.

The following are the contingent liabilities not provided in the financial Statements:

Sr. No.	A.Y.	A.Y. Amount (Rs.) Remark					
1	2009-10	16,53,547.00	Appeal Pending before Income Tax Appellate Tribunal (ITAT)				
2	2011-12	30,94,705.00	Appeal Pending before Income Tax Appellate Tribunal (ITAT)				

- b) Bank has provided for Income Tax to the tune of ₹ 2.11Lacs and paid self Assessment Tax ₹ 3.30 Lakhs and TDS ₹ 1.36 Lakhs (P.Y. ₹ 34.48 lacs) on profit during the year.
- c) There is future tax consequences attributable to timing differences, requiring creation of deferred tax assets/liabilities, as specified under Accounting Standard -22 on "Accounting for Taxes on Income "issued by the Institute of Chartered Accountants of India.

Major components of deferred tax asset & liability arising on account of timing difference are:-

Particulars	As at 31st March 2019	During the Year	As at 31st March 2020
DATA on account of :	0.00		
VRS payment	0.00		
Less : DTL on account of :			
a) Difference for W. D. V. between As per Income Tax and as per financial Statement	(-)108102.38	(+)214328.60	(+)106226.22
Net Deferred Tax Asset	(-)108102.38	(+)214328.60	(+)106226.22

- 3.10 The entire operation of the Bank is one composite banking business not liable to different risks and rewards. It is catering mainly to the needs of Indian customers, operates as a single unit in India. Consequently Accounting Standard 17 on "Segment Reporting" issued by the Institute of Chartered Accountants of India is not applicable to the bank.
- 3.11 The Bank is a co-operative society under the Multi State Co-operative Societies Act, 2002 and there are no such related parties requiring a disclosure under Accounting Standard 18 on "Related Party Disclosures" issued by the Institute of Chartered Accountants of India, other than one key Management Personnel, Viz. Mr. Kadakia, Chief Executive Officer of the Bank .However in terms of RBI circular dated March 29, 2003, he being single party coming under the category no further details thereon need to be disclosed.
- 3.12 As there are no subsidiaries of the Bank, Accounting Standard 21 on "Consolidated Financial Statements" issued by the Institute of Chartered Accountants of India is not applicable.
- 3.13 As per the explanation & information given by management and in accordance with the Accounting Standard-28 on "Impairment of Assets" issued by ICAI. Management is of the view that in view of appreciation in properties and small quantum of movable properties being depreciated heavily and regularly used, there will be no impairment whatsoever.
- 3.14 In accordance with AS 29 on Provisions, Contingent Liabilities and Contingent Assets issued by ICAI, the bank is of the opinion that no anticipated liabilities is expected to arise and hence no provisions for contingencies is required. However, as pre precautionary measure during the previous year contingency fund is created ₹ 12.00 lacs.



74[™] ANNUAL REPORT



- 3.15 The bank does not have any Foreign Exchange transactions.
- 3.16 Disclosure of information as required in terms of Reserve Bank UBD/CO/BP/PCB/20/16.45.00/2002-03 dated 30/10/2002 has been made.
- 3.17 The bank has written off an amount of ₹ NIL (P.Y.60.80 Lacs) towards bad debts, adjusting ₹ Nil (P.Y. ₹ 0.00 lacs) against bad & doubtful debts reserves as identified by management as irrecoverable and approved by the General Body Meeting. The said amount is fully provided for.

3.18 Floating Provisions:

Particulars	Current Year 2020 Rs. in Laks	Previous Year 2019 Rs. in Laks
Opening Balance	-522.88	+1.39
Add :Trf From Profit		
Add: Adjusted in provision (NPA)		
Less: Adjusted Provision	-21.50	-524.27
Less: Provision made in NPA A/C	272.34	
Closing Balance	816.72	-522.88

The excess provision is shown under the head Reserve for Bad & Doubtful Debts included in Reserve Funds & Other Reserves.

3.19 A CONTINGENT LIABILITIES STATEMENT

The Bank has following Contingent Liabilities outstanding

<u>Particulars</u>	Amount (₹) 31.03.2019	Amount (₹) 31.03.2020
Guarantees given on behalf of the Constituents in India Bills for Collection Being Bills receivable (as per Contra)	1,30,99,770.00 3,65,94,630.00	1,02,07,141.00 1,67,49,195.00
Total	4,96,94,400.00	2,69,56,336.00

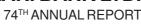
There are no court cases for any claims against the Bank and there are no other contingent liabilities.

3.19 B. Contingent Liabilities - Others - Depositors Education and Awareness Fund (DEAF)

In terms of DBOD Circular No.DEAF Cell.BC.114/30.01.002/2013-14 dated:30.05.2014, the Bank Has transferred all credit balance amounting to ₹ 193096.00(mentioned in sub-clause I to viii) Clause 3 of DEAF Scheme 2014 maintained with the Bank which have not been in operation for 10 years of more. The required disclosure as per the said circular is as under.

Particulars	Current Year	Previous Year		
	2019-2020 (Amt Rs.)	2018-2019 (Amt Rs.)		
Opening Balance of amounts transferred to DEAF	1147663.00	260979.00		
Add: Amounts transferred to DEAF during the year	193096.00	207332.00		
Less: Amounts reimbursed by DEAF towards claims	71100.00	0.00		
Closing Balance of amounts transferred to DEAF	1268786.00	468311.00		







3.20 There are no software expenses during the year and hence the Accounting Standard- 26 issued for intangible assets by ICAI is not applicable. Software Expenses are written-off in the year of purchase.

3.21 Dividend Equalization Fund:

<u>Particulars</u>	Current Year 2020 Amount in ₹	Previous Year 2019 <u>Amount in</u> ₹
Opening Balance	2970354.11	2970354.11
Add: Transfer from previous year	5088000.00	5150483.00
Total	8058354.11	8120837.11
Less: Dividend Paid	5086001.44	5150483.00
Closing Balance	2972352.67	2970354.11

Statutory Reserve Fund:

<u>Particulars</u>	Current Year 2020 Amount in ₹	Previous Year 2019 Amount in ₹
Opening Balance	56231359.92	52495250.92
Add: transfer as per during year	3407726.36	3736109.00
Closing Balance	59639086.28	56231359.92

Bad Debts written off during the year ₹ NIL(P.Y.60.80 Lacs) are adjusted directly from bad and doubtful debts.

- 3.22 The bank does not have any dealing with small, medium and micro enterprises and hence details required for outstanding to them is ₹ Nil (P.Y. Nil)
- 3.23 There are no agricultural advances by bank, and hence impact due to wavier of Farmer loan as per Finance Act 2008 is ₹ Nil(P.Y. Nil)
- 3.24 Figures of the previous year are regrouped and rested wherever necessary to make them comparable with current year.
- 3.25 Dividend will be declare with the permission obtained from RBI and approved in respective AGM

Particulars	31.03.2020	31.03.2020	31.03.2019	
	Fund	Based	Non Fun	d Based
Advances to Directors, their relatives and companies / Firms in which they are interested	N	lil	N	iil

As per Report of Even Date

For Mayra & Khatri Sd/-

(Smit N. Sheth) Partner (President)
Chartered Accountant

Sd/Shri K. C. Jain
(President)

Sd/Shri D. S. Shah
(Vice President)

Sd/-Shri I. K. Kadakia (Chief Executive Officer)

Membership No. 183136, FIRM REG. NO.: 106111W

Date: 13/11/2020 Place: MUMBAI





FOLLOWING INFORMATION IS SUBMITTED AS IS MANDATORY FOR CO-OP BANKS HAVING DEPOSITS OF MORE THAN ₹ 100.00 CRORES.

PARTICULARS	(A MARCH-2019	mt in Lacs of ₹) MARCH-2020
C. R. A. R INVESTMENT	17.60 %	16.10%
- Book Value - Market Value	5675.76 5399.20	4877.45 4639.68
Real Estate - Construction Business - Housing Loans - Mortgage Loans / Advance - Advances Against Shares & Debentures - Advances To Directors, their relatives & Companies where they are Interested a) Fund Based b) Non Fund Based	0.00 0.00 431.15 1570.10 29.14	0.00 0.00 625.58 1620.28 35.45
Cost of Deposits	6.24%	6.55
N. P. A. Gross NPA Percentage to Gross Advances Net NPA Percentage to Net Advances	1077.92 11.51% (522.98) 5.96	1350.26 15.13% 816.72% 9.78
Movement of N.P.A. Gross NPA (Opening Balance) Addition During the year Recovered During the year Closing Balance	554.45 1190.41 666.94 1077.92	1077.92 928.54 656.20 1350.26
Profitability a) Interest Income as % of Working Funds b) Other Income as % of Working Funds c) Operating Profit as % of Working Funds d) Business Mix i.e. Deposit + Advances per employee e) Profit per Employees f) No. of Employees g) Provision made towards NPA / Depreciation / Investment i) Provision for NPA ii) Provision for Depreciation in Investment	8.78% 0.65% 1.09% 407.94 3.44 64 60.00 0.00	8.25% 0.48% 0.06% 387.41 0.18 64 0.00
iii) Provision for Standard Assets	NIL	0.00



74TH ANNUAL REPORT



THE JAIN SAHAKARI BANK LTD PRESENTS ATTRACTIVE LOANS FOR ALL:

We extend financial assistance for:

- 1. Overdraft against Stock and Book-Debts.
- 2. Loan & Overdraft against our Bank's Term Deposit Receipts
- 3. Purchase of New/OldVehicle (Public/Private)
- 4. Purchase of Ownership Shop/Clinic/Office/Factory/House Property/House Repairs
- 5. Purchase of Office Equipment/Medical Equipment/ Machineries/Personal Computers
- 6. Loan against Gold Ornaments/NSC/KVP/LIC Policies (SRV) and Approved Shares.
- 7. Purchase of Consumer Durables like TV/AC/Fridge/Households Appliances.
- 8. Higher Education Loans for Studies in India / Abroad.
- 9. Loan against property and Personal Surety Loans All the Loans and Advances will be at reasonable interest rate as decided by the Board and the same will be on daily reducing balance and is subject to Bank's rule. For above you may contact Managers, Chief Executive Officer and Branch Directors:

SALIENT FEATURES

- Senior citizens get7.10% p.a. interest on deposits for 12 to 36 months.
- Jain Bank is assisting you to pay Government taxes through E- PAYMENT.
- We are providing RTGS / NEFT to our customers through Host to Host facilities.
- We have Introduced (CBS) Core Banking Solution & Mobile Alerts.
- We are issuing CTS 2010 Standard Cheque Books from May 2013
- We are participating Pradhan Mantri Jeevan Jyoti Bima Yojna, Pradhan Mantri Suraksha Bima Yojanaand Pradhan Mantri Pension Yojna.
- What more you want, you are always welcome with a smile and treated as Royal at your own "Jain Bank" with services to meet your requirements
- · We are issuing of Rupay Card of our bank.
- We have introduced IMPS services

THE JAIN SAHAKARI BANK LIMITED REGISTERED OFFICE AND HEAD OFFICE

HIRABAUG, KHATTARALI LANE, C P TANK, MUMBAI - 400 004 TEL. No.: 2382 4374 / 2386 4389 / 2386 8550 (TEL/FAX)

C.P.TANK BRANCH:

Hirabaug, KhattaraliLane, C.P.Tank, Mumbai – 400 004. Tel No.2382 4374 / 2386 4389(Tel/Fax) cpt_bm@jainbank.co.in

BORIVALI (WEST) BRANCH:

New Shanti Nagar, Mandpaeshwar Road,(S.V.P.Road), Opp. Jain Temple, Borivali (West), Mumbai - 400 092 Tel No.: 2890 1646 / 2890 5288 (Tel/Fax) bow bm@jainbank.co.in

PALDI BRANCH:

Ashirwad Shopping Centre, Opp. Kochrab Ashram, Pritam Nagar, Ellis Bridge, Paldi, Ahmedabad - 380 006. Tel.No.079-26576474 paldi_bm@jainbank.co.in

MANDVI BRANCH:

Azad Bhuvan, 73/77, Yusuf Meharali Road, Mandvi, Mumbai - 400 003. Tel No.2343 6489 / 2344 3844 (Tel/Fax) bm-mdv@jainbank.co.in

BORIVALI (EAST) BRANCH:

Raj Ratan Apartment, Ground Floor, Jain Mandir Road, Daulat Nagar, Borivali (East), Mumbai - 400 066. Tel.No.2892 1748 / 2891 5587 (Tel/Fax) boe_bm@jainbank.co.in

MULUND BRANCH

Unit No: 23, Udyog Kshetra Industrial Premises, 71, Nahur Mulund Goregaon Link Road, Off. L.B.S Marg, Mulund (west) Mumbai - 400080. Tel. No. 25602590/25602591/jsbl_mul@jainbank.co.in SINCE MERGER WITH BORIVALI EAST FROM 20.10.2020

NARANPURA, AHMEDABAD

H/1,2, Amrut Avenue, Near Swami Narayan Avenue, AEC Cross Road, Naranpura, Ahmedabad - 380013 Tel. No. 079 - 2745 4865 jsbl nar@jainbank.co.in



Bank Position for Last 15 Year (Rs. in Lacs)

REGISTERED OFFICE AND HEAD OFFICE

HIRABAUG, KHATTARALI LANE, C.P.TANK, MUMBAI - 400 004.

	05-06	06-07	07-08	08-09	09-10	10-11	11-12	12-13	13-14	14-15	15-16	16-17	17-18	18-19	19-20
Share Capital	314.97	337.07	296.33	289.00	327.00	365.02	389.28	415.10	460.84	512.80	529.89	536.67	542-05	525.07	521.93
Reserves	189.45	170.38	165.39	251.49	315.90	425.47	544.79	656.18	751.94	866.37	994.44	1105.01	1156-06	1211.56	1245.19
BDDR	440.02	412.06	409.95	434.47	444.47	485.47	535.47	571.47	507.44	521.38	537.58	534.84	555-84	555.04	533.54
INVESTMENTS	2293.59	2143.14	2293.75	2651.63	4127.69	4889.75	5866.29	6372.87	6843.58	7366.91	8010.54	9703.83	7900.59	8643.08	7633.29
DEPOSITS	6217.67	6575.69	7712.99	9212.17	11728.25	12353.47	13100.02	13166.10	14260.32	14423.76	15263.68	17290.64	16698.26	16740.06	15872.31
ADVANCES	4093.40	4503.03	5187.06	6292.86	6834.80	7028.03	6949.17	6803.01	7496.79	7883.18	8012.76	7992.96	9703.14	9367.90	8921.90
NET PROFIT	49.39 (-142.99)	105.50 (-93.60)	96.47 +11.90	96.92	112.12	132-12	144.27	156.52	157.78	149.47	151.17	161.43	117.09	106.71	4.50
DIVIDEND		4%	5%	7%	9%	9%	10%	10%	10%	10%	10%	10.%	10.%	10%	
OVERDUES %	19.94	24.27	15.08	14.16	12.17	9.93	14.16	8.83	7.46	7.54	8.47	8.36	7.48	10.78	14.23
N. P. A. %	14.20 (581.33)	12.47 (561.86)	10.57 (548.03)	8.24 (518.29)	6.60 (451.38)			0.00 (485.42)		0.00 456.14	0.00 470.04	0.00 447.76	0.00 554.45	5.96 1077.92	9.78 1350.26
AUDIT CLASS	В	А	Α	Α	Α	А	Α	Α	А	Α	Α	Α	А	Α	Α
MEMBER (REG)	17798	16235	17928	18481	19091	19641	18887	20217	23338	25101	25915	26190	28298	28595	21029
MEMBER (NOM)	1933	1936													
	Reserves BDDR INVESTMENTS DEPOSITS ADVANCES NET PROFIT DIVIDEND OVERDUES % N. P. A. % AUDIT CLASS MEMBER (REG)	Share Capital 314.97 Reserves 189.45 BDDR 440.02 INVESTMENTS 2293.59 DEPOSITS 6217.67 ADVANCES 4093.40 NET PROFIT 49.39 (-142.99) DIVIDEND OVERDUES % 19.94 N. P. A. % 14.20 (581.33) AUDIT CLASS B MEMBER (REG) 17798	Share Capital 314.97 337.07 Reserves 189.45 170.38 BDDR 440.02 412.06 INVESTMENTS 2293.59 2143.14 DEPOSITS 6217.67 6575.69 ADVANCES 4093.40 4503.03 NET PROFIT 49.39 (-93.60) (-93.60) DIVIDEND 4% OVERDUES % 19.94 24.27 N. P. A. % 14.20 (581.33) (561.86) AUDIT CLASS B A MEMBER (REG) 17798 16235	Share Capital 314.97 337.07 296.33 Reserves 189.45 170.38 165.39 BDDR 440.02 412.06 409.95 INVESTMENTS 2293.59 2143.14 2293.75 DEPOSITS 6217.67 6575.69 7712.99 ADVANCES 4093.40 4503.03 5187.06 NET PROFIT 49.39 (-142.99) 105.50 (-93.60) 96.47 +11.90 DIVIDEND 4% 5% OVERDUES % 19.94 24.27 15.08 N. P. A. % 14.20 (581.33) 12.47 (561.86) 10.57 (548.03) AUDIT CLASS B A A MEMBER (REG) 17798 16235 17928	Share Capital 314.97 337.07 296.33 289.00 Reserves 189.45 170.38 165.39 251.49 BDDR 440.02 412.06 409.95 434.47 INVESTMENTS 2293.59 2143.14 2293.75 2651.63 DEPOSITS 6217.67 6575.69 7712.99 9212.17 ADVANCES 4093.40 4503.03 5187.06 6292.86 NET PROFIT 49.39 (-142.99) 105.50 (-93.60) 96.47 +11.90 96.92 DIVIDEND 4% 5% 7% OVERDUES % 19.94 24.27 15.08 14.16 N. P. A. % 14.20 (581.33) 12.47 (561.86) 10.57 (548.03) 8.24 (518.29) AUDIT CLASS B A A A MEMBER (REG) 17798 16235 17928 18481	Share Capital 314.97 337.07 296.33 289.00 327.00 Reserves 189.45 170.38 165.39 251.49 315.90 BDDR 440.02 412.06 409.95 434.47 444.47 INVESTMENTS 2293.59 2143.14 2293.75 2651.63 4127.69 DEPOSITS 6217.67 6575.69 7712.99 9212.17 11728.25 ADVANCES 4093.40 4503.03 5187.06 6292.86 6834.80 NET PROFIT 49.39 (-142.99) 105.50 (-93.60) 96.47 +11.90 96.92 112.12 DIVIDEND 4% 5% 7% 9% OVERDUES % 19.94 24.27 15.08 14.16 12.17 N. P. A. % 14.20 (581.33) 12.47 (561.86) (548.03) (518.29) (451.38) AUDIT CLASS B A A A A MEMBER (REG) 17798 16235 17928 18481 19091	Share Capital 314.97 337.07 296.33 289.00 327.00 365.02 Reserves 189.45 170.38 165.39 251.49 315.90 425.47 BDDR 440.02 412.06 409.95 434.47 444.47 485.47 INVESTMENTS 2293.59 2143.14 2293.75 2651.63 4127.69 4889.75 DEPOSITS 6217.67 6575.69 7712.99 9212.17 11728.25 12353.47 ADVANCES 4093.40 4503.03 5187.06 6292.86 6834.80 7028.03 NET PROFIT 49.39 (-142.99) 105.50 (-93.60) 96.47 +11.90 96.92 112.12 132-12 DIVIDEND 4% 5% 7% 9% 9% OVERDUES % 19.94 24.27 15.08 14.16 12.17 9.93 N. P. A. % 14.20 (581.33) 12.47 (561.86) 10.57 (548.03) 8.24 (518.29) 6.60 (451.38) 0.29 (504.33) AUDIT CLASS B A	Share Capital 314.97 337.07 296.33 289.00 327.00 365.02 389.28 Reserves 189.45 170.38 165.39 251.49 315.90 425.47 544.79 BDDR 440.02 412.06 409.95 434.47 444.47 485.47 535.47 INVESTMENTS 2293.59 2143.14 2293.75 2651.63 4127.69 4889.75 5866.29 DEPOSITS 6217.67 6575.69 7712.99 9212.17 11728.25 12353.47 13100.02 ADVANCES 4093.40 4503.03 5187.06 6292.86 6834.80 7028.03 6949.17 NET PROFIT 49.39 (-94.299) 105.50 (-93.60) 96.47 +11.90 96.92 112.12 132-12 144.27 DIVIDEND 4% 5% 7% 9% 9% 10% OVERDUES % 19.94 24.27 15.08 14.16 12.17 9.93 14.16 N. P. A. % 14.20 (581.33) 15.47 (561.86)	Share Capital 314.97 337.07 296.33 289.00 327.00 365.02 389.28 415.10 Reserves 189.45 170.38 165.39 251.49 315.90 425.47 544.79 656.18 BDDR 440.02 412.06 409.95 434.47 444.47 485.47 535.47 571.47 INVESTMENTS 2293.59 2143.14 2293.75 2651.63 4127.69 4889.75 5866.29 6372.87 DEPOSITS 6217.67 6575.69 7712.99 9212.17 11728.25 12353.47 13100.02 13166.10 ADVANCES 4093.40 4503.03 5187.06 6292.86 6834.80 7028.03 6949.17 6803.01 NET PROFIT 49.39 (-142.99) 105.50 (-93.60) 96.92 112.12 132-12 144.27 156.52 DIVIDEND 4% 5% 7% 9% 9% 10% 10% OVERDUES % 19.94 24.27 15.08 14.16 12.17<	Share Capital 314.97 337.07 296.33 289.00 327.00 365.02 389.28 415.10 460.84 Reserves 189.45 170.38 165.39 251.49 315.90 425.47 544.79 656.18 751.94 BDDR 440.02 412.06 409.95 434.47 444.47 485.47 535.47 571.47 507.44 INVESTMENTS 2293.59 2143.14 2293.75 2651.63 4127.69 4889.75 5866.29 6372.87 6843.58 DEPOSITS 6217.67 6575.69 7712.99 9212.17 11728.25 12353.47 13100.02 13166.10 14260.32 ADVANCES 4093.40 4503.03 5187.06 6292.86 6834.80 7028.03 6949.17 6803.01 7496.79 NET PROFIT 49.39 105.50 96.47 96.92 112.12 132-12 144.27 156.52 157.78 DIVIDEND 4% 5% 7% 9% 9% 10%	Share Capital 314.97 337.07 296.33 289.00 327.00 365.02 389.28 415.10 460.84 512.80 Reserves 189.45 170.38 165.39 251.49 315.90 425.47 544.79 656.18 751.94 866.37 BDDR 440.02 412.06 409.95 434.47 444.47 485.47 535.47 571.47 507.44 521.38 INVESTMENTS 2293.59 2143.14 2293.75 2651.63 4127.69 4889.75 5866.29 6372.87 6843.58 7366.91 DEPOSITS 6217.67 6575.69 7712.99 9212.17 11728.25 12353.47 13100.02 13166.10 14260.32 14423.76 ADVANCES 4093.40 4503.03 5187.06 6292.86 6834.80 7028.03 6949.17 6803.01 7496.79 7883.18 NET PROFIT 49.39 (-142.99) 105.50 (-93.60) 96.92 (-93.60) 112.12 132-12 144.27 156.52 157.78 149.47 <	Share Capital 314.97 337.07 296.33 289.00 327.00 365.02 389.28 415.10 460.84 512.80 529.89 Reserves 189.45 170.38 165.39 251.49 315.90 425.47 544.79 656.18 751.94 866.37 994.44 BDDR 440.02 412.06 409.95 434.47 444.47 485.47 535.47 571.47 507.44 521.38 537.58 INVESTMENTS 2293.59 2143.14 2293.75 2651.63 4127.69 4889.75 5866.29 6372.87 6843.58 7366.91 8010.54 DEPOSITS 6217.67 6575.69 7712.99 9212.17 11728.25 12353.47 13100.02 13166.10 14260.32 14423.76 15263.68 ADVANCES 4093.40 4503.03 5187.06 6292.86 6834.80 7028.03 6949.17 6803.01 7496.79 7883.18 8012.76 NET PROFIT 49.39 (-142.99) 105.50 (-93.60) 96.92 112.12 </th <th>Share Capital 314.97 337.07 296.33 289.00 327.00 365.02 389.28 415.10 460.84 512.80 529.89 536.67 Reserves 189.45 170.38 165.39 251.49 315.90 425.47 544.79 656.18 751.94 866.37 994.44 1105.01 BDDR 440.02 412.06 409.95 434.47 444.47 485.47 535.47 571.47 507.44 521.38 537.58 534.84 INVESTMENTS 2293.59 2143.14 2293.75 2651.63 4127.69 4889.75 5866.29 6372.87 6843.58 7366.91 8010.54 9703.83 DEPOSITS 6217.67 6575.69 7712.99 9212.17 11728.25 12353.47 13100.02 13166.10 14260.32 14423.76 15263.68 17290.64 ADVANCES 4093.40 4503.03 5187.06 6292.86 6834.80 7028.03 6949.17 6803.01 7496.79 7883.18 8012.76 7992.96 <th>Share Capital 314.97 337.07 296.33 289.00 327.00 365.02 389.28 415.10 460.84 512.80 529.89 536.67 542-05 Reserves 189.45 170.38 165.39 251.49 315.90 425.47 544.79 656.18 751.94 866.37 994.44 1105.01 1156-06 BDDR 440.02 412.06 409.95 434.47 444.47 485.47 535.47 571.47 507.44 521.38 537.58 534.84 555-84 INVESTMENTS 2293.59 2143.14 2293.75 2651.63 4127.69 4889.75 5866.29 6372.87 6843.58 7366.91 8010.54 9703.83 7900.59 DEPOSITS 6217.67 6575.69 7712.99 9212.17 11728.25 12353.47 13100.02 13166.10 14260.32 14423.76 15263.68 17290.64 16698.26 ADVANCES 4093.40 4503.03 5187.06 6292.86 6834.80 7028.03 6949.17</th><th>Share Capital 314.97 337.07 296.33 289.00 327.00 365.02 389.28 415.10 460.84 512.80 529.89 536.67 542-05 525.07 Reserves 189.45 170.38 165.39 251.49 315.90 425.47 544.79 656.18 751.94 866.37 994.44 1105.01 1156-06 1211.56 BDDR 440.02 412.06 409.95 434.47 444.47 485.47 535.47 571.47 507.44 521.38 537.58 534.84 555.84 555.04 INVESTMENTS 2293.59 2143.14 2293.75 2651.63 4127.69 4889.75 5866.29 6372.87 6843.58 7366.91 8010.54 9703.83 7900.59 8643.08 DEPOSITS 6217.67 6575.69 7712.99 9212.17 11728.25 12353.47 13100.02 13166.10 14260.32 1423.76 15263.68 17290.64 16698.26 16740.06 ADVANCES 4093.00 1507.00 <t< th=""></t<></th></th>	Share Capital 314.97 337.07 296.33 289.00 327.00 365.02 389.28 415.10 460.84 512.80 529.89 536.67 Reserves 189.45 170.38 165.39 251.49 315.90 425.47 544.79 656.18 751.94 866.37 994.44 1105.01 BDDR 440.02 412.06 409.95 434.47 444.47 485.47 535.47 571.47 507.44 521.38 537.58 534.84 INVESTMENTS 2293.59 2143.14 2293.75 2651.63 4127.69 4889.75 5866.29 6372.87 6843.58 7366.91 8010.54 9703.83 DEPOSITS 6217.67 6575.69 7712.99 9212.17 11728.25 12353.47 13100.02 13166.10 14260.32 14423.76 15263.68 17290.64 ADVANCES 4093.40 4503.03 5187.06 6292.86 6834.80 7028.03 6949.17 6803.01 7496.79 7883.18 8012.76 7992.96 <th>Share Capital 314.97 337.07 296.33 289.00 327.00 365.02 389.28 415.10 460.84 512.80 529.89 536.67 542-05 Reserves 189.45 170.38 165.39 251.49 315.90 425.47 544.79 656.18 751.94 866.37 994.44 1105.01 1156-06 BDDR 440.02 412.06 409.95 434.47 444.47 485.47 535.47 571.47 507.44 521.38 537.58 534.84 555-84 INVESTMENTS 2293.59 2143.14 2293.75 2651.63 4127.69 4889.75 5866.29 6372.87 6843.58 7366.91 8010.54 9703.83 7900.59 DEPOSITS 6217.67 6575.69 7712.99 9212.17 11728.25 12353.47 13100.02 13166.10 14260.32 14423.76 15263.68 17290.64 16698.26 ADVANCES 4093.40 4503.03 5187.06 6292.86 6834.80 7028.03 6949.17</th> <th>Share Capital 314.97 337.07 296.33 289.00 327.00 365.02 389.28 415.10 460.84 512.80 529.89 536.67 542-05 525.07 Reserves 189.45 170.38 165.39 251.49 315.90 425.47 544.79 656.18 751.94 866.37 994.44 1105.01 1156-06 1211.56 BDDR 440.02 412.06 409.95 434.47 444.47 485.47 535.47 571.47 507.44 521.38 537.58 534.84 555.84 555.04 INVESTMENTS 2293.59 2143.14 2293.75 2651.63 4127.69 4889.75 5866.29 6372.87 6843.58 7366.91 8010.54 9703.83 7900.59 8643.08 DEPOSITS 6217.67 6575.69 7712.99 9212.17 11728.25 12353.47 13100.02 13166.10 14260.32 1423.76 15263.68 17290.64 16698.26 16740.06 ADVANCES 4093.00 1507.00 <t< th=""></t<></th>	Share Capital 314.97 337.07 296.33 289.00 327.00 365.02 389.28 415.10 460.84 512.80 529.89 536.67 542-05 Reserves 189.45 170.38 165.39 251.49 315.90 425.47 544.79 656.18 751.94 866.37 994.44 1105.01 1156-06 BDDR 440.02 412.06 409.95 434.47 444.47 485.47 535.47 571.47 507.44 521.38 537.58 534.84 555-84 INVESTMENTS 2293.59 2143.14 2293.75 2651.63 4127.69 4889.75 5866.29 6372.87 6843.58 7366.91 8010.54 9703.83 7900.59 DEPOSITS 6217.67 6575.69 7712.99 9212.17 11728.25 12353.47 13100.02 13166.10 14260.32 14423.76 15263.68 17290.64 16698.26 ADVANCES 4093.40 4503.03 5187.06 6292.86 6834.80 7028.03 6949.17	Share Capital 314.97 337.07 296.33 289.00 327.00 365.02 389.28 415.10 460.84 512.80 529.89 536.67 542-05 525.07 Reserves 189.45 170.38 165.39 251.49 315.90 425.47 544.79 656.18 751.94 866.37 994.44 1105.01 1156-06 1211.56 BDDR 440.02 412.06 409.95 434.47 444.47 485.47 535.47 571.47 507.44 521.38 537.58 534.84 555.84 555.04 INVESTMENTS 2293.59 2143.14 2293.75 2651.63 4127.69 4889.75 5866.29 6372.87 6843.58 7366.91 8010.54 9703.83 7900.59 8643.08 DEPOSITS 6217.67 6575.69 7712.99 9212.17 11728.25 12353.47 13100.02 13166.10 14260.32 1423.76 15263.68 17290.64 16698.26 16740.06 ADVANCES 4093.00 1507.00 <t< th=""></t<>



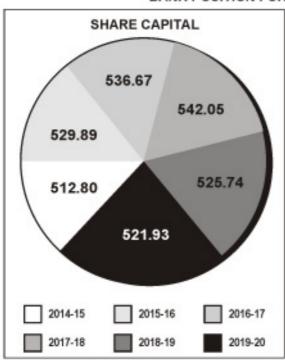


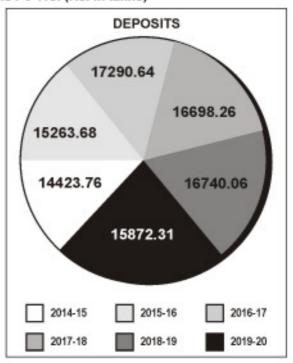


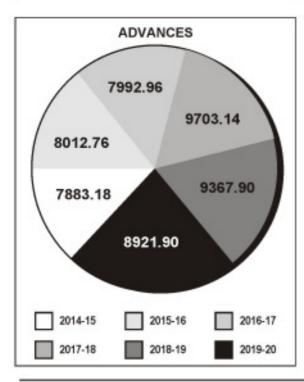
74" ANNUAL REPORT

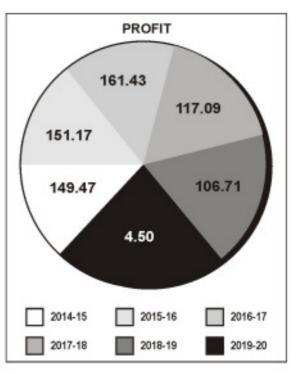


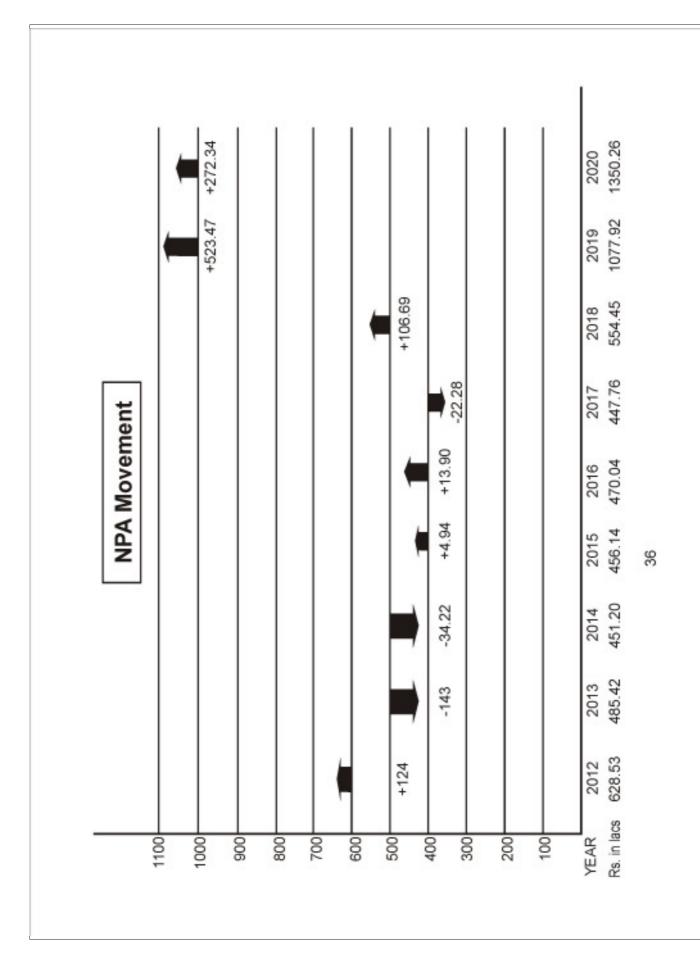
BANK POSITION FOR LAST 6 Yrs. (Rs. in lakhs)











73RD ANNUAL GENERAL MEETING HELD ON SATURDAY 3RD AUG. 2019









OBITUARY



Date of Birth 20.09.1955 Expired on 31.03.2020

Shri Rohit C. Vakharia Ex-President of the Bank expired on 31.03.2020. He was chartered Accountant by profession.. He joined our Bank as a Director in 2001 and was Vice President during 2009-10. He was President of the Bank since 2017.

He was instrumental in developing bank and taking it to new height. He was survived by wife and son.

He was kind hearted generous and fatherly figure for all the members at the staff and was well respected by everyone in the Bank and in society. We deeply mourn the sudden and untimely sad and demise of our Ex-President Shri Rohit C. Vakharia May his soul rest in peace.



Date of Birth 30.06.1933 Expired on 28.03.2020

Shri Vinodchandra S. Shah, closely associated with bank from 1974 to 2017 as Director. During this period he was director, Vice President and President of the Bank.. He has given his honorary services to the Bank during his tenure as director. He resigned from Bank's directorship due to ill health.

He was kind generous and taking all the matters on merits. May his soul rest in peace.



Date of Birth 09.04.1935 Expired on 10.11.2019

Shri Suraj M. Shah expired on 10.11.2019 in Mumbai at the age of 84 years. He has served the bank as President, Vice President and director. He was advocate and legal retainer from 08.06 1987 of Government of India. He has rendered honorary services to the bank. He has rendered his services to the Bank for more than 30 years.

His contribution towards growth and progress of the bank can not be easily forgotten.

He was kind hearted generous and fatherly figure for all the members at the staff and was well respected by everyone in the Bank and in society. We deeply mourn the sad demise of our Ex-President Shri Suraj M. Shah.

May his soul rest in peace.



(Multi State Co-Operative Bank)

H. O. Hirabaug, Khattarali Lane, C.p.tank, Mumbai - 400 004.

Tel: 2382 4374 / 2386 4389 / 2386 8550 (Tele/Fax)Email: jsbl cpt@yahoo.co.in / ceo@jainbank.co.in

TRANSFER MONEY WITH EASE ANYTIME ANYWHERE!



HIGHLIGHTS

- The Jain Sahakari Bank was established in 1946 to offer quick, efficient and personalized banking to people of all communities.
- · Board of Directors consists of professionals, Banking Experts & Eminent people from Society.
- Bank has made a steady progress since its establishment & as of 31/03/2020 it has Business Mix. of Rs. 247.94 crs. with Net Profit of Rs. 4.50 Lacs.
- CRAR stood at 16.10+% as against 9% as prescribed by RBI indicating sound financial position of the bank.
- · Bank has faith of 21029 shareholders for the year.
- Bank has paid Dividend of 10% to its Shareholders 31.03.2019.
- Bank has 7 branches with Any Where Banking facility in all Branches.
- Bank is offering various loan products at competitive rates like Vehicle Loans, Mortgage Loans/overdraft. Gold loan/overdraft at competitive rates.
- Statutory Auditor has awarded the "A" Grade to the bank.
- Mobile SMS Alert facility, Lockers facilities at Borivali East, West, Mulund, Naranpura branches, RTGS/NEFT e-mail statement facilities available.
- · Deposits are insured with DICGC up to Five lac.
- E Tax payment facility for online payment of Income Tax and other taxes.
- Senior citizens term deposit attracts 0.25% more interest.
- Special Schemes for Doctors, Purchase of Premises for Hospital, Machinery, Furniture etc.

Indravadan K. Kadakia Chief Executive Officer D. S. Jain Vice President CA. K. C. Jain President